







Thanks in good measure to UConn 2000, the University continues to attract scores of the state and nation's best and brightest students to Connecticut, most of whom live and work in the Nutmeg State after commencement.

UCONN 2000

REBUILDING, RENEWING AND ENHANCING THE UNIVERSITY OF CONNECTICUT

January 2018

The **Forty Fifth** in a series of reports to

Governor Dannel P. Malloy and the Connecticut General Assembly

UNIVERSITY OF CONNECTICUT

UCONN 2000: THE UPDATE

This is the forty-fifth in a series of semi-annual reports to the Governor and the General Assembly pursuant to the provisions of Sections 10a-109 through 10a-109y of the Connecticut General Statutes, originally An Act to Enhance the Infrastructure of the University of Connecticut, now known as UCONN 2000. These reports have been issued biannually since passage of UCONN 2000 on June 7, 1995. The law also requires a four-year progress report, which was filed on January 15, 1999, as well as two five-year performance reviews which were submitted January 15, 2006 and January 15, 2011. The Act further provides that not later than December 31, 2019 and every 5 years thereafter, the University shall conduct an assessment of the University's progress in meeting the purposes set forth and incorporated in the Act by Next Generation Connecticut.

UCONN 2000: PROGRAM IMPROVEMENT

During this reporting period, the requirements concerning UCONN 2000 contained in Public Act 06-134 continue to be implemented. In 2008, the Construction Management Oversight Committee (CMOC) concluded its' most significant and major undertaking, approving the policies and procedures developed by the University. In December 2014, the CMOC, unanimously voted, that the CMOC had successfully concluded its work as defined in statute and the four members appointed by the Governor and legislative leaders resigned from the committee. Despite requests to refill vacancies, no new appointments have been made and the committee has not been able to meet due to the lack of a quorum. Absent the appointments being made, the UConn Board of Trustees voted to transfer the CMOC's responsibilities to the Board's Buildings, Grounds and Environment Committee (BGE). BGE meets on a regular basis to review reports from the Office of Construction Assurance, which monitors University project management, procurement policies and procedures and is headed by a director, who reports to the UConn Board of Trustees and the President. BGE also reviews the status of major projects and remaining code correction programs.

Pursuant to Chapter 185b, Section 10a-109z of the Connecticut General Statutes (the Statute), the Board of Trustees for the University of Connecticut appointed the independent accounting firms of Marcum LLP, formerly UHY LLP and RSM US LLP, formerly McGladrey LLP, to perform audits of the UCONN 2000 expenditures for the fiscal years 2005 through 2010 and 2011 through 2015, respectively. Marcum and RSM issued an unqualified or clean audit opinion for each year of the engagement. With the exception of fiscal year 2013, no material weaknesses or significant deficiencies in internal control were reported to management in connection with the audits of UCONN 2000 expenditures for fiscal years 2005 through 2015. In connection with the audit of UCONN 2000 expenditures for the 2013 fiscal year, RSM identified a deficiency in internal control that they determined constituted a significant deficiency related to the application of certain markups on change orders and base contracts. University management has taken steps to enhance the effectiveness of internal control to ensure that markup calculations are accurate and in accordance with contract terms.

Pursuant to the Statute, the Board of Trustees appointed the independent accounting firm of CohnReznick LLP to perform audits of UCONN 2000 project expenditures for the fiscal years 2016 through 2018 with an option to extend the appointment through fiscal year 2020. CohnReznick issued a clean audit opinion for the 2016 fiscal year and in connection with audit

of UCONN 2000 expenditures, no material weaknesses or significant deficiencies in internal control were reported to management. The audit for the 2017 fiscal year is underway. The University employs building and life safety inspectors who review and sign off on all University construction plans and conduct field inspections to ensure that construction work meets all state building and life safety codes. The University inspectors work closely and effectively with the State Building Inspectors to ensure projects are code compliant.

RECENT CAPITAL FUNDING HISTORY: UNPARALLELED STATE COMMITMENT

In 2011, the State of Connecticut made strategic investments in the University of Connecticut and the University of Connecticut Health Center (UConn Health) to position Connecticut at the forefront of the growing bioscience industry. The investments were made with the promise that they would leverage other bioscience initiatives.

In 2011, Governor Dannel P. Malloy introduced and the General Assembly approved the Bioscience Connecticut Initiative (Public Act 11-75), a bold \$864 million plan to reinvigorate all three areas of the UConn Health mission – research, education and clinical care. These investments aimed to generate long term sustainable economic growth based on bioscience research, innovation, entrepreneurship and commercialization. The project also called for short-term economic activity through a surge of construction-related jobs attributable to the expansion and renovation of infrastructure at UConn Health.

Construction components of Bioscience Connecticut on the UConn Health campus included:

- Renovating and modernizing, for the first time in its history, UConn Health's original research facilities on the Farmington campus. This included expanding space for start-up bioscience businesses at the Cell and Genome Sciences Building.
- Constructing a new hospital tower.
- Renovating portions of the John Dempsey Hospital and the Clinic Building. Constructing, with private financing, a new UConn Health Outpatient Pavilion on the lower campus.
- Construction of an addition to the Academic Building to support an increase in Medical and Dental School class sizes.

Programmatic components of Bioscience Connecticut included:

- Recruiting new faculty, including clinicians and basic scientists, to increase healthcare access and federal and industry research awards.
- Doubling existing business incubator space to support commercialization and start-up companies.
- Expanding the School of Medicine and School of Dental Medicine class sizes by 30 percent.
- Implementing a loan forgiveness program for UConn Medical School graduates who pursue careers in primary care in Connecticut.
- Sponsoring a Health Disparities Institute to enhance research and the delivery of care to the minority and medically underserved populations of the state.

- Supporting the development of a primary care institute located on the campus of Saint Francis Hospital and Medical Center – the Connecticut Institute for Primary Care Innovation – intended to increase the number of primary care providers in the state.
- Supporting the development of a comprehensive cancer center to expand clinical trials and advance patient care at multiple sites in the Hartford region.

Also in 2011, legislation was enacted, which was subsequently amended in 2014 that provided \$169.5 million in funding to create the first building of a Technology Park (The Innovation Partnership Building – IPB) on the Storrs campus. The new Tech Park, like Bioscience Connecticut, will be a critical component of Connecticut's plan to stimulate long-term economic growth by supporting innovation, new technologies and the creation of new companies and high-paying, sustainable jobs. Twenty-first century tech park models emphasize invention, incubation and entrepreneurship. The first building of the Tech Park will help hit the mark by promoting academic and industrial partnerships and by providing the physical and intellectual capacity to foster discovery.

In October 2011, just months after the passage of the capital investment at the University, the General Assembly adopted in special session, Public Act 11-2 establishing the Connecticut Bioscience Collaboration Program (the "Collaboration") supporting the establishment of a Bioscience cluster anchored by the world renowned Jackson Laboratory. The Jackson Laboratory Center for Genomic Medicine research building, located on UConn Health's campus in Farmington, opened in October 2014.

The groundbreaking for the first Bioscience Connecticut project took place on June 11, 2012. Just over five years later, nearly all projects associated with Bioscience Connecticut are complete and the UConn Health campus has been transformed into a modern, state-of-the-art academic medical center campus. Key construction projects that have been finalized include the Main Building Research Lab Renovations, the Technology Incubator Addition, the Academic Addition and Renovations, the Outpatient Pavilion, a new hospital bed tower known as the University Tower, three new parking garages, and many roadway improvements both on and off campus. The final project, Renovations to the Clinical Area of the Main Building, is under construction and is scheduled to be complete in December 2018.

In July 2013, the General Assembly adopted Public Act 13-233 establishing Next Generation Connecticut for the purposes of construction, renovations, infrastructure and equipment related to the development of preeminence in the University of Connecticut's research and innovation programs. The Act not only authorized additional projects, but it also extended the capital program by 6 years through 2024 and added \$1.551 billion of additional funding. Pending annual operating appropriations, the Next Generation Connecticut initiative will also allow the University to (1) hire and support outstanding faculty, (2) train and educate more science, technology, engineering and math (STEM) graduates to meet the future workforce needs of Connecticut, and (3) initiate collaborative partnerships that lead to scientific and technological breakthroughs. During the 2017 Legislative session, the phasing of the capital program funding was changed and the Next Generation Connecticut initiative was extended by three years to 2027.

UCONN 2000: STATUS REPORT

MASTER PLANNING, DESIGN AND MANAGEMENT

The University's Master Plan provides a template for the development of the University's physical plant and infrastructure. The 1998 Storrs Campus Master Plan was updated in 2006 to reflect the extensive physical changes on all the campuses resulting from the UCONN 2000 initiatives. It should be noted that the Master Plan has been modified throughout the project planning, design and construction process of UCONN 2000. As part of the Technology Park initiative, an update to the North Campus Master Plan was prepared to delineate various site, vehicular and pedestrian pathways, utility corridors, and landscape improvements to facilitate the future development of that part of campus. This work is incorporated in the comprehensive 2015 Master Plan for the campus.

The 2015 Master Plan reflects the impacts of the proposed projects included in the Next Generation Connecticut initiative and guides the development of the Storrs campus for the twenty (20) year period between 2015 and 2035. The 2015 Master Plan documents the state of existing conditions on campus and issues related to land use; space needs for academic, research, student life and administrative uses; recommended deferred maintenance and capital investments in the physical plant; environmental issues and sustainable design principles for future development; parking, circulation and transportation issues; and specific strategies to improve landscape quality and open spaces. The Master Plan references the programmatic ties to the Regional campuses, but does not include separate master plans for those locations.

The 2015 Master Plan is a comprehensive summary of the current conditions of the campus as of 2015 and a guideline for the proposed development of the Storrs campus over the next 20 years. The first ten years of development (2015-2024) are driven by the recently adopted Academic Vision Plan and fueled by the Next Generation Connecticut funding program. The plan also forecasts development that may occur beyond the Next Generation Connecticut projects (2028 - 2035). This potential future development will require new funding sources and builds on the success of the first decade of growth. The total amount of development portrayed in the plan includes facilities that would be needed to grow the undergraduate student population by 5,000, accommodate a substantially larger research enterprise, repair or replace obsolete facilities and meet the commitments of the Climate Action Plan for a sustainable campus.

Implementation of the Master Plan

Future planned development will be programmed and designed to conform to the concepts and the development pattern contained in the Master Plan documents. The Master Plan will inform the design and implementation of the utility infrastructure, storm water management systems, roads and parking areas, landscape and land use, and individual projects. The urban form of the campus will take shape as envisioned in the Master Plan and will be refined by future design initiatives as specific developments are designed and built. While the Master Plan will inform and guide future development decisions, the final location, design, and programming of specific projects will be decided when those projects are implemented. Individual construction projects undertaken as part of this plan will, as always, be brought to the Board of Trustees for approval, along with the project budgets.

The final version of the Master Plan and its Executive Summary, Design Guidelines and Appendices, dated May 2015, were issued and are posted on the UConn website at http://masterplan.uconn.edu/documents/.

BIOSCIENCE CONNECTICUT

As noted above, several key Bioscience Connecticut construction projects have been completed over the past 5 years. Through the end of November 2017 nearly 6,200 construction workers have been employed on the Bioscience Connecticut projects and 83% of the construction contracts have been awarded to Connecticut companies. The Minority/Women/Disadvantaged Business participation is projected to be 23%, exceeding the statutory minimum of 6.25% by more than 16%.

The remaining project under construction, the Clinic ("C") Area of the Main Building, is expected to complete on schedule, in December of 2018. Phase 1 of this four phase project is complete, providing transformative space for the Dental teaching clinics, the Pat and Jim Calhoun Cardiology Center, and the Main Lobby.

The Bioscience Connecticut initiative requires \$69 million in funding from operations, special eligible gifts or other sources toward new construction and renovation projects. UConn Health and the University of Connecticut Foundation continue their efforts to identify funding opportunities. Certain project elements are deferred until that funding is available.

NEXT GENERATION CONNECTICUT REPORTING

As part of Next Generation Connecticut, the University shall report not later than January 1, 2016, and annually thereafter, in accordance with the provisions of section 11-4a, to the joint standing committees of the General Assembly having cognizance of matters relating to finance, revenue and bonding, commerce and higher education on its progress toward achieving the goals set forth in the plan developed pursuant to the act. The report shall include a summary of the research and economic development activities of the University.

The Next Generation Connecticut (NextGenCT) initiative represents one of the most ambitious State investments in economic development, higher education and research in the nation. UConn is grateful for the support we have received, especially capital funds. The continued pursuit of academic excellence will fuel Connecticut's economy with new technologies, highly-skilled graduates, marketable patents and licenses, and the creation of new companies and high-wage jobs. The components of this ambitious ten-year plan include:

- Hiring new research and teaching faculty (which has been limited due to State funding cuts);
- Increasing enrollment of undergraduate students at the Storrs and Stamford campuses;
- Building research facilities to house materials science, physics, biology, engineering, cognitive science, genomics and related disciplines;
- Constructing new teaching laboratories;
- Creating a premier STEM Honors program to attract increasing numbers of high achieving undergraduates;

- Upgrading aging infrastructure to accommodate new faculty and students;
- Expanding degree programs and providing student housing in Stamford;
- Relocating the Greater Hartford Campus to downtown Hartford; and
- Better integrating the research activities of the Storrs and regional campuses with the UConn Health campus.

As initially envisioned, NextGenCT was comprised of both capital and operating budget components. The University gratefully acknowledges this funding and hopes that sustained support will be received to allow the University to continue to move forward with this transformative program. Capital funding was first made available in July 2015 and the University has moved forward aggressively with NextGenCT projects. A Campus Master Plan, which is a summary of the current conditions of the campus as of 2015 and a guideline for the proposed development of the Storrs campus over the next 20 years, was approved by the Board of Trustees on February 25, 2015. Major projects currently underway include the Gant Building renovations and infrastructure improvements. A new Next Generation Residence Hall was completed in the Fall of 2016, the new downtown Hartford Campus was completed and opened in the summer, 2017 and the Engineering and Science Building in Storrs is nearing completion. Additionally, planning and design has begun on another science building. Full details on these capital projects and others are included in the UCONN 2000 section of this report.

Given the State's fiscal challenges, the amount of operating funds appropriated from the State in FY15 through FY18 has understandably been significantly reduced relative to what was originally planned. It must be noted that this reduction in operating funds is specifically a reduction in the capacity to hire new faculty, and it creates significant challenges for the University in meeting the operating goals of NextGenCT. In particular, growing STEM faculty is the first step in growing the discovery, innovation, technology commercialization, and new company/job creation pipeline that is a critical element of UConn's role in CT economic development. Lack of faculty also hampers our ability to grow undergraduate enrollment while maintaining class size and academic excellence. Despite lack of funding, however, the University has been able to make some progress toward program goals.

The following represents the specific information, per section 3 of the act, which the University is required to report.

and doctoral levels.	FY 2013	FY 2014	FY 2015	FY 2016	FY 2017	FY 2018	%
	(Base)	2014	2015	2010	2017	2018	Change
Undergraduate Freshmen Applications							
STEM: Storrs	14,916	13,857	15,539	17,540	19,264	18,365	23%
Non-STEM : Storrs	15,050	13,622	15,741	17,438	16,716	15,970	6%
Subtotal: Storrs	29,966	27,479	31,280	34,978	35,980	34,335	15%
Regionals	1,397	1,610	912	1,022	1,083	2,562	83%
Total	31,363	29,089	32,192	36,000	37,063	36,897	18%
Master's Applications							
STEM	2,175	2,461	2,854	3,703	4,449	4,828	122%
Non-STEM	3,126	2,937	3,018	3,136	3,192	2,859	(9%)
Total	5,301	5,398	5,872	6,839	7,641	7,687	45%
Doctoral Applications							
STEM	2,856	2,548	2,407	2,224	2,145	2,193	(23%)
Non-STEM	1,516	1,543	1,567	1,613	1,613	1,615	7%
Total	4,372	4,091	3,974	3,837	3,758	3,808	(13%)
Undergraduate Enrollment							
STEM: Storrs	7,995	8,646	9,376	9,760	10,303	10,451	31%
Non-STEM: Storrs	9,533	9,386	9,019	9,066	9,021	8,790	(8%)
STEM: Regionals	1,142	1,246	1,278	1,403	2,911	1,441	26%
Non-STEM: Regionals	3,631	3,317	3,300	3,178	1,395	3,163	(13%)
Total	22,301	22,595	22,973	23,407	23,630	23,845	7%
Graduate Enrollment							
Master's STEM	775	862	880	876	837	781	1%
Master's Non-STEM	2,593	2,536	2,662	2,830	3,107	3,131	21%
Subtotal Master's	3,368	3,398	3,542	3,706	3,944	3,912	16%
Doctoral STEM	1,428	1,500	1,524	1,477	1,481	1,560	9%
Doctoral Non-STEM	1,023	1,041	1,051	1,024	1,009	971	(5%)
Subtotal Doctoral	2,451	2,541	2,575	2,501	2,490	2,531	3%
Other Graduate	794	616	713	738	705	655	(18%)
Total	6,613	6,555	6,830	6,945	7,139	7,098	7%
Bachelor's Degrees							
STEM	2,387	2,537	2,634	2,672	2,964		24%
Non-STEM	2,735	2,663	2,686	2,525	2,566		(6%)
Total	5,122	5,200	5,320	5,197	5,530		8%
Master's Degrees		n	T	1	n		
STEM	391	415	453	443	425		9%
Non-STEM	1,136	1,221	1,260	1,307	1,479		30%
Total	1,527	1,636	1,713	1,750	1,904		25%
Doctoral Degrees		I	I	I	I		
STEM	201	214	234	232	270		34%
Non-STEM	139	128	138	147	141		1%
Total	340	342	372	379	411		21%

Student applications, student enrollment and degrees awarded at the bachelor's, master's
and doctoral levels:

In summary, the University has experienced significant growth in applications, enrollment and degrees awarded. Although the number of high school graduates has decreased in the State and region, UConn is drawing an even larger component of that shrinking pie - without compromising on its high academic standards and admission requirements. The University's ability to offer an outstanding education and student experience at an affordable price for families continues to attract many of the very best students to UConn from across Connecticut, the nation and the world, and makes UConn graduates the foundational workforce for Connecticut's high technology economy. The Fall 2017 freshmen class represents the highest academic quality of any new class and its diversity are great examples of how State investments in UConn are paying off. The University is proud to keep great students in Connecticut, and to attract new students to our State every year. A record number of this year's freshmen have been accepted into UConn's competitive Honors Program, and 41% of the members of the Class of 2021 are from minority groups, making it one of the most ethnically diverse group of students to join the University. Over the past 20 years, the average SAT score of incoming freshmen has increased significantly and now stands at 1294 for the entering freshman class of Fall 2017, which is 234 points above the national average and 253 points above the Connecticut average. The number of valedictorians and salutatorians in the freshman class has increased from 40 in 1995 to 161 in 2017. The University has improved freshmen retention and minority freshmen retention over this same time period as well. The freshmen retention rate of 94% is substantially higher than our public research peer universities. Following that positive trend are the University's 4-year and 6-year undergraduate graduation rates. Since 1995, the 4-year rate has risen from 43% to 73% and the 6-year rate has risen from 70% to 83%. The average time to graduate for UConn students is at a remarkably low 4.2 years and ranks 4th among our public research peers, which helps to keep parent/student educational costs down. In addition, the University has made significant progress towards improving the following NextGenCT goals:

- Storrs Engineering Undergraduate Enrollment increased from 1,978 in FY13 to 3,111 in FY18
- Storrs STEM Undergraduate Enrollment increased from 7,995 in FY13 to 10,451 in FY18
- Storrs Undergraduate Enrollment increased from 17,528 in FY13 to 19,241 in FY18
- Undergraduate STEM Degrees Awarded increased from 2,387 in FY13 to 2,964 in FY17

Sponsored Programs Proposals, Awards and Expenditures (Storrs and Regional campuses – not including the UConn Health campus):

	FY 2013 (Base)	FY 2014	FY 2015	FY 2016	FY 2017	% Change
Sponsored	Programs P	roposals (\$I	(N			
STEM	\$511	\$573	\$648	\$619	\$569	11%
Non-	56	83	74	84	135	143%
STEM						
Total	\$567	\$656	\$722	\$703	\$704	24%
Sponsored	Programs A	wards (\$M))			
STEM	\$71	\$79	\$120	\$165	\$102	44%
Non-	24	26	27	30	27	13%
STEM						
Total	\$95	\$105	\$147	\$195	\$129	37%
Sponsored	Programs A	verage Awa	ard Size			
STEM	\$175,515	\$194,813	\$256,582	\$369,672	\$247,130	40%
Non-	\$204,041	\$220,498	\$200,807	\$279,676	\$245,167	20%
STEM						
Total	\$181,963	\$200,575	\$244,074	\$352,390	\$246,712	36%
Sponsored Programs Expenditures (\$M)						
STEM	\$95	\$93	\$92	\$102	\$101	6%
Non-	28	29	33	34	35	25%
STEM						
Total	\$123	\$122	\$125	\$136	\$136	11%

Note: Sponsored Programs data includes external funding for research, service and education projects.

The following grants represent just a very few of the many significant new sponsored programs awards made to the University for the period of FY13 through FY17:

- Dr. Eric Jackson, CT Department of Transportation, "Expanding the Role of Connecticut Transportation Safety Research Center to Enhance Connecticut's Safety Analysis Methods and Systems," \$10.0 million
- Dr. Michael Lynch, John Templeton Foundation, "The Intellectually Humble Society," \$5.8 million
- Dr. Reinhard Laubenbacher, National Institutes of Health, "Modular design of multiscale models, with an application to the innate immune response to fungal respiratory pathogens," \$2.7 million
- Dr. Debra Kendall, National Institutes of Health, "CB1 Allosteric Modulators: Molecular, Cellular and In Vivo Pharmacology," \$2.5 million
- Dr. Manos Anagnostou, Eversource, "Predictive Storm & Damage Modeling for Preparedness and Emergency Response Support," \$2.3 million
- Dr. James Rusling, National Institutes of Health, "Protein Biomarker Arrays for Personalized Treatment for Prostate Cancer," \$1.4 million
- Dr. Cato Laurencin, National Institutes of Health, "Regenerative Engineering of Complex Musculoskeletal Tissues and Joints," \$1.2 million

In an effort to expand UConn's research capacities and competitiveness, the University is providing research faculty with grant proposal development support, seed funding, and state-of-the-art equipment and laboratory infrastructure in support of grant submissions for the following key programs that align with NextGenCT including:

- National Network of Manufacturing Innovation
- National Microbiome Initiative
- Manufacturing Partnership Community
- NIH P30 Centers
- National Science Foundation Engineering Research Center
- National Science Foundation Materials Research Center
- National Science Foundation Science & Technology Center
- Department of Energy-Energy Frontiers Research Center
- Department of Energy ARPA-E
- Department of Defense MURI
- NIH Big Brain Initiative
- Related programs at federal agencies
- Industry programs

In summary, the University has funded 174 NextGenCT new faculty hires from FY14 through FY17 with 98 of those hires in the STEM fields. These faculty have contributed to the increase in the amount of research proposals and research awards. The positive impact on research expenditures and business activity will be seen over the next few years as the growing number of proposals and research awards translate into expenditures and business activity. Importantly, the University has made significant progress towards improving the following metrics:

- Sponsored Program Awards increased from \$95M in FY13 to \$129M in FY17
- Average Award Size per faculty increased from \$182K in FY13 to \$247K in FY17

However, the number of new faculty will be significantly lower than planned because of the cuts in State operating support since FY15. These cuts have also restricted our ability to replace retiring faculty, which can result in net loss of faculty despite the new hiring through NextGenCT. Due to the reduction in NextGenCT funding that has occurred, our original goals of hiring faculty to train the next generation of students, conduct transformational research, create new companies based on intellectual property from this research, and to drive job creation in CT may be significantly reduced. Progress toward NextGenCT goals could be further eroded if originally planned funding is not restored and if out-year funding is not appropriated at requested levels.

Industry partnerships including joint projects, consortium projects and technology incubator support:

The full economic return from NextGenCT will not only be measured by the University's continued increases in research and talent generation, but by its broader engagement and partnerships with industry. One of the key objectives set out in the legislation for NextGenCT is to initiate collaborative partnerships with industry that lead to scientific and technological breakthroughs. With this focus on advancing industry partnerships in mind, the University has set out to have an explicit strategic roadmap to establish a comprehensive and leading program

for strategic industry partnerships. This strategic roadmap focuses on the development of worldclass strengths in areas of expertise that match the needs of Connecticut's industry growth opportunities.

Thus far, the University has developed centers of excellence and announced partnerships with multiple key industries as we develop the Innovation Partnership Building at the UConn Technology Park. To date, they represent more than \$80M of investment:

- \$25M Thermo Fisher Scientific Center of Excellence
- \$10M UTC Institute for Advanced Systems Engineering
- \$9M Eversource Energy Center
- \$7.5M Additive Manufacturing Innovation Center in Partnership with Pratt & Whitney
- \$7.5M GE Advanced Technology Initiative
- \$7.2M Fraunhofer Center for Energy Innovation
- \$6M Comcast Center for Security Innovation
- \$2.2M Synchrony Financial Center of Excellence in Cybersecurity
- \$2.1M Connecticut Manufacturing Simulation Center
- \$2M EDAX Advanced Cameras & Detectors Thermo Fisher Scientific Center of Excellence
- \$1.5M Quiet Corner Innovation Cluster / Proof of Concept Center
- \$1.4M UTC Aerospace Systems Center for Advanced Materials
- Reverse Engineering Fabrication Inspection & Non-Destructive Evaluation Labs (Investment amount not disclosed)

In addition to these innovative efforts associated with the UConn Technology Park, there are a variety of partnerships with global life sciences companies in various stages of development and implementation that have an estimated value of approximately \$4 million. Other key life sciences partnerships include the following companies:

• Arthrex Inc., Impact Assets, Alexion Pharmaceuticals, Biogen Idec MA Inc., Novartis Pharmaceuticals Corp.; GlaxoSmithKline; Merck Sharp & Dohme I. A. Corp., Colgate Oral Pharmaceuticals; Bayer Pharmaceuticals; Regeneron Pharmaceuticals; 3M; and Pfizer Inc.

Corporate partnerships and sponsorships are also key to the exploration of new digital methodologies and the development of new digital practices. UConn's Digital Media Center has many relationships with industry leaders including Cigna, Boston Children's Hospital, Diversified Media Group, UTC Aerospace System and BBDO, allowing the Center to identify and tackle new challenges that further its research goals.

There are many other business expansion and entrepreneurial initiatives intended to encourage and foster a vigorous entrepreneurial culture at UConn and increase the potential for success of commercially viable companies formed from its innovations, entrepreneurial, and proof-ofconcept competitions. These activities are designed to: 1) Maximize entrepreneurial education and incentivize the creation of cross-disciplinary innovation teams; 2) Aid the teams in identifying and addressing key business issues through mentorship and real-world problem solving activities; and 3) Provide mechanisms to deploy and allocate resources to the best commercialization opportunities that can attract future public or private fundraising.

- A partnership funded by Connecticut Innovations for \$10M with Yale for the Program in Innovative Therapeutics for CT's Health (PITCH) is in place and providing support to projects designed to provide a streamlined translational pathway for researchers to convert their discoveries into new therapeutics for the treatment of human diseases.
- The \$750K UConn Innovation Fund was created in partnership with Connecticut Innovations and Webster Bank to invest in UConn affiliated new company startups.
- The Office of the Vice President for Research Technology Commercialization Services (TCS): TCS is the University's technology transfer and innovation enterprise and has successfully launched over 50 companies. In addition to new company startup creation, TCS also markets commercially viable patents through license agreements with appropriate industry partners. TCS works closely with internal and external stakeholders and maintains a close relationship with UConn's other entrepreneurship programs. An expanded TCS effort was initiated in 2016 with the hiring of an Executive Director of Venture Development to provide leadership and expertise for faculty startup efforts, an expert in attracting venture investments into these new companies, as well as serving as a thought leader and voice for innovation and entrepreneurship on campus and beyond.
- The SPARK Technology Commercialization Fund continues to provide support for faculty at Storrs and UConn Health to conduct prototype and proof of concept (idea to commercial product) work necessary to establish a startup or attract commercial partners
- The Connecticut Center for Entrepreneurship and Innovation (CCEI) serves as a hub for entrepreneurship at the University and facilitates student and faculty participation in entrepreneurial activities, including the CCEI Summer Fellowship and Wolff New Venture Competition.
- Accelerate UConn is UConn's National Science Foundation Innovation Corps (I-Corps) Site. Its mission, with \$300,000 in funding from the NSF, is to catalyze the transition of new scientific discoveries and capabilities from the lab to the marketplace. Participating teams receive an introduction to the most critical elements of the I-Corps Curriculum and Lean Launchpad methodology as well as small seed grants for customer discovery activities. Teams learn how to determine the market opportunity for their product or technology. The NSF continues to renew funding for Accelerate UConn based on successes achieved by the program and its participating commercialization team.
- Three recent awards granted through the CTNext Higher Education Innovation and Entrepreneurship Initiative:
 - \$200,000 to build entrepreneurial human capital to contribute to the emerging InsurTech sector through a new collaboration with the University of Hartford.
 - \$237,000 to expand an existing program at UConn Health through a new ninemember public-private, academia-industry partnership that engages students and faculty in innovation and entrepreneurship training and development in the health and bioscience sectors.

- \$484,500 to leverage current innovation infrastructures at UConn through a multi-institution partnership that will commercialize inventions, promote entrepreneurship, support startups, and foster collaboration and the sharing of knowledge among partners.
- Intellectual Property and Entrepreneurship Law Clinic (IP Law Clinic): The IP Law Clinic at the UConn School of Law was established through a collaborative effort of Technology Commercialization Services in the Office of the Vice President for Research and the School of Business to help potential companies with analysis of the IP landscape. The IP Law Clinic provides law students with the opportunity to counsel Connecticut's innovators in an extensive range of intellectual property (patent, trademark, copyright and trade secret) and related business law issues.
- Innovation Quest (iQ): The iQ program is a component of entrepreneurial training at UConn. It was established through a collaborative effort of Technology Commercialization Services within the Office of the Vice President for Research and CCEI but is funded, supported, and driven by UConn alumni.
- The University joined Yale, Quinnipiac University and Connecticut Innovations to establish the Bioscience Pipeline CT Program to support commercializing biomedical technology innovation (medical devices diagnostics and health information technology) development at early stages with \$30K grants that help prepare projects to be competitive under the State Bioscience Innovation Fund.
- The Third Bridge Grant provides seed funding to Engineering with promising technologies developed independently and within UConn labs. The goal of The Third Bridge is to mentor and aid these students as they advance their technologies toward commercialization.
- Senior Design Projects: More than 100 industry-sponsored projects per year (spanning 1 to 2 semester courses) designed for senior engineering students to solve real-world engineering problems with the guidance of faculty mentors
- Industry Liaison Activities: In order to advance innovation through collaborative research, UConn employs industry liaisons whose mission includes outreach to scientists and engineers from industry. These individuals establish partnerships with industry at many levels; from student internships and senior design projects, to the formation of large, industry- or federally-sponsored research projects and collaborations. In addition, the Industry Liaisons work with Chambers of Commerce, Trade Associations, supply chains and OEMs to broaden awareness of UConn's research capabilities, and leverage State programs (e.g. Connecticut Innovation, DECD, etc. as described below) to establish and to strengthen partnerships between UConn faculty and industry partners. There are also many individuals embedded within schools, colleges, centers and institutes who facilitate interactions with industry.
- Student Internships through UConn's Center for Career Services and many departments.
- Industry sponsorship of undergraduate and graduate research students through research grants.
- Institute of Materials Science (IMS) Industrial Affiliates Program: Since 1974, the program has provided companies with access to UConn resources that can assist industry with materials-related research, development and production projects administered through IMS.

The UConn Technology Incubation Program (TIP), which offers incubator facilities at three locations across the State (Storrs, Farmington, and Avery Point) is able to offer technology-based start-up companies access to a unique range of unparalleled resources including:

- Incubator facilities featuring wet labs and access to instrumentation
- Collaboration with scientific experts
- Technically trained student interns, employees and graduates
- The University's world-class library resources
- Customized business educational events, planning assistance and mentoring
- Incubator Facilities and Services
- Access to venture funding

	FY 2013 (Base)	FY 2014	FY 2015	FY 2016	FY 2017
Companies in Program*	29	26	20	26	30
Capital Raised (\$M)	\$29.1	\$8.6	\$41.9	\$19.1	\$51.9
Revenue (\$M)	\$4.5	\$5.8	\$1.6	\$1.2	\$3.1
Taxes Paid	Didn't	\$408,208	\$394,057	\$350,117	\$641,779
	collect				
Full-Time Jobs	84	66	61	66	81
Part-Time Jobs	33	49	38	38	56
Company Patents Filed	37	60	62	38	74
Company Patents Granted	22	27	19	12	43
Company Patents in	19	50	40	57	60
Process					

The following table reflects positive growth in the TIP:

*Note that the number of companies in TIP varies based on available space and square footage needs of the incubator companies. Our leasing practices allow these start-up companies to increase and decrease space as needed. While the number of companies in the programs may represent fewer firms since FY13, the total space leased out remains constant and represents the needs of the current population. Additionally, fluctuations occur as some companies graduate and others enter the program. While the current space is 76% occupied, the overall number of companies has gown due to the opening of the new facility at UConn Health in January 2016 that has doubled the program's available space. The facility can now accommodate a substantial increase in company participation, offering more than 30 new state of the art labs and a similar number of offices.

The University engaged with Connecticut Innovations (CI) and Battelle in 2014 by way of an MOU to identify opportunities for faculty-industry collaboration and to help advance the goals of NextGenCT utilizing the following programs:

- Department of Economic & Community Development (DECD):
 - Connecticut Manufacturing Innovation Fund (MIF) administered through DECD to assist the manufacturing industry to innovate commercial products and services and help drive enhancement in, or development of, products or services designed

to strengthen their competitive position. The MIF supports competitive initiatives in the following areas:

- Voucher Program (DECD/CCAT) It is designed to help keep pace with the state-of-the-art product development and manufacturing technology. The program provides companies with access to the expertise they need to become more efficient, productive, and profitable.
- Incumbent Worker Training Initiative (DECD/DOL) The program provides financial assistance to train incumbent workers in the appropriate skills to meet current and emerging market needs.
- Apprenticeship Program (DECD/DOL) To support a combination of on-thejob training and classroom instruction for apprentices in Connecticut's manufacturing industry. Grants awarded through the program can be used for wage subsidy, tuition reimbursement and to offset the costs of gaining appropriate credentials for apprentices.
- Small Business Incubator Program (SBIP) eases the inherently high financial burden of growing a start-up technology based business in today's economic climate. Support under this program is offered to technology companies that are housed in Connecticut based incubator facilities. The program is funded by DECD and administered in partnership with CCAT.
- CT Bioscience Innovation Fund, creating the opportunity to develop collaborations with UConn faculty and industry partners to leverage external funds from federal agencies administered through CI
- Technology Talent Bridge (TTB) a program that connects student interns with work on relevant projects (and companies) within the State administered through CI
- Innovation Challenge to work with small companies to meet innovation opportunities established by anchor companies seeking to leverage the ongoing master agreements of UConn with major Connecticut companies administered by CI.
- Manufacturing Technical Assistance Program (MTAP) collaboration between the University and the Connecticut Center for Advanced Technology (CCAT) is designed to spur innovation within the state's manufacturing sector administered through UConn and CCAT
- Eli Whitney Equity Fund to provide R&D support and research space to innovative companies receiving investment from CI

A summary of university and joint university-industry intellectual property activities, including the number of disclosures, patents, licenses, new businesses and entrepreneurial activities established with university technologies:

The mission of Technology Commercialization Services within the Office of the Vice President for Research is to expedite and facilitate the transformation of UConn discoveries into products and services that benefit society and drive economic growth and job creation. The goals are to bring together UConn researchers and the business community in order to significantly enhance the commercial and societal impact of UConn's research; identify and help move inventions by UConn faculty, staff and students towards the market through licensing or new company formation; secure patent protection for new technologies where warranted by market forces; and generate industrial support for ongoing applied / translational research projects.

University inventions have led to more than 500 US Patents - a growing number - with 28 US Patents issued to UConn inventors in FY 2017 alone. Additionally, many of our faculty have more intellectual property and patents based on their work at other institutions.

Recent State initiatives, such as Next Generation Connecticut and Bioscience Connecticut, have enhanced the University's role as a center for innovation, but reduced State funding for new faculty hires has substantially limited its capacity to maximize the hoped for return on investment. A new \$169.5 million UConn Technology Park with an anchor facility, the Innovation Partnership Building, designed to house industry-academic research collaborations, is almost complete and will develop and grow industry relationships and entrepreneurship at the University. These initiatives will provide a robust pipeline of innovation, talent and unique research facilities for technology development, business incubation and growth.

Identification of research and innovation benchmarks and an analysis of the University's progress in meeting such benchmarks:

More than one hundred research centers, institutes, and programs serve UConn's teaching, research, diversity, and outreach missions. Undergraduate, graduate, and faculty research at the University drives business development and enhances quality of life. UConn's research operations make real and vital contributions to the State's economy. Research dollars enter the Connecticut economy through UConn, but the impact doesn't end there. Through the bold NextGenCT initiative, the State's economic development will be fueled.

Experience indicates that there is no uniform approach to technology licensing that will meet the needs of our diverse industry partners. The University is committed to working with its partners to provide the intellectual property rights necessary to meet company goals.

	FY 2013 (Base)	FY 2014	FY 2015	FY 2016	FY 2017
Invention Disclosures	71	59	93	69	61
Received					
Patent Applications Filed	95	86	113	91	89
Patents Issued	20	21	28	31	28
Licenses & Options	19	22	10	11	10
Executed					
Licensing Revenue (\$M)	\$1.0	\$1.7	\$1.1	\$1.0	\$1.7
Startup Companies Formed	4	5	3	2	1

Licensing and Commercialization:

Year to year fluctuations in Disclosures Received is not unusual. The ten-year average is 75 Disclosures Received. The 93 Disclosures Received in FY 2015 was the highest since the formation of the Technology Commercialization office. There was a spike in licensing revenue in FY 2014 due to the onetime sale of patent rights to a large international company. Also, while not evident from the figures in the table, the percentage of Licensing Revenue attributable to running royalties is trending upward.

Measuring against the recently updated list of UConn Peers and normalizing data based on research expenditures, which is accepted as the chief factor driving innovation, we found that:

- UConn faculty exceeded the average annual number of inventions disclosed among our peers for the past two years.
- UConn faculty exceeded the average annual number of patents issued among our peers for the past two years.
- Patent revenue and startup creation, while steady over the past four years, does not meet the average level among our peers.

CAPITAL PROGRAM

The Board of Trustees, at its June 28, 2017 meeting, approved the FY18 Capital Budget totaling \$353,113,250. This budget was based on the State bond amount specified in State statute at that time. On November 1, 2017, the Board approved a Revised FY18 Capital Budget totaling \$257,613,250 as shown in Exhibit A. This amount reflects \$200,000,000 of State bonds (\$155,585,850 for Storrs and the Regional campuses and \$44,414,150 for UConn Health) and \$57,613,250 of University funds.

Storrs & Regional Campuses

The following is a brief description of some of the named projects included in the FY18 Capital Budget or previous budgets, which are currently in planning, design or construction.

Avery Point Buildings 21 and 23

Buildings 21 and 23 (formerly known as the Coast Guard Research & Development Barracks and Mess Hall) were located at the center of the campus and comprised 460,000 square feet. It was the recommendation of the engineers and campus administrators that the utilities that run through the building be relocated and the buildings demolished. The first phase of demolition took place in summer 2014 and relocation of utilities was completed in summer 2015. Demolition of the buildings was completed in March 2016 and landscape improvements were completed in Summer 2017. The project is substantially complete.

Academic and Research Facilities

The Homer Babbidge Library was constructed in 1978. The building was designed around the traditional library model at the time, which included an extended stack footprint and a focus on printed circulated collections. As technology has advanced, informational resources are more available to students and faculty through different mediums, and the library model has changed to one focused on group study, collaboration, innovation, social media and technology-enhanced instruction.

A five-year implementation plan was developed and portions of the work were previously released to create sufficient space to complete a larger renovation of the building (i.e. Homer Babbidge Library Level 1 Renovation, Q&W Tutorial Center Relocation and Level 4 Event Space Renovation). The Homer Babbidge Library Renovation project will complete all the remaining work identified in the Library master plan and will renovate the main plaza level and portions of three other floors in the building. The Homer Babbidge Library Renovation will be conducted within the existing footprint of the building and will be phased over a three-year period to allow the Library to remain operational during the renovation.

The 285,000 gross square foot Gant Science Complex will be renovated to accommodate current and future University needs in response to growing student enrollment in STEM programs. These improvements will include classrooms, lecture halls, teaching and research laboratories, faculty offices and support spaces. Exterior site and plaza areas will be improved to make them more inviting and accessible to the campus community. The building envelope (façades and roofs) will be reconstructed to provide a more attractive waterproof skin with better energy performance. A new light court will be built that encloses the existing opening at the Gant Plaza. Planning and design of the Gant building renovations are underway. Phased construction is anticipated to begin in Winter 2018 and be complete in Fall 2023.

The STEM Research Center 1 building is a keystone in the effort to fulfill the mandates of NextGenCT and will provide critical new research facilities for the existing and new STEM faculty. The 200,000 square foot research facility will be designed to meet both the current and future programmatic requirements of the University as it seeks to balance the anticipated rise in student enrollment in STEM programs with future programmatic research needs. Design for the new facility is underway and anticipated to be complete in early 2019.

Deferred Maintenance/Code Compliance/ADA Compliance/Infrastructure Improvements & Renovation Lump Sum and Utility, Administrative and Support Facilities

Per statute, the "deferred maintenance" portion of the project name is defined as "repair of an infrastructure or structure that was not maintained, repaired or replaced in the usual course of maintenance and repair." In addition, the University intentionally designs projects to repair under-maintained facilities and infrastructure up to current standards and with necessary improvements to accommodate the current needs of the campuses. Also, the recently enacted statutory named line clarification and new definition allows the University to construct new utility, infrastructure, administrative and support facilities as needed. In general, projects fall into one or more of the following categories:

- Safety, code and ADA required improvements
- Roof and exterior repairs
- Building mechanical system improvements
- Utilities repairs and upgrades
- General building renovations
- Roads, walks and grounds
- Environmental remediation
- New utility, infrastructure, administrative and support facilities

Two of the major projects underway in this category are summarized below.

Stamford Parking Garage and Surface Parking

The Stamford Parking Garage is a three level steel and concrete structure located on approximately 4 acres at the Stamford Campus. The site is at the intersection of Washington Avenue and Broad Street, with the Mill River at the west border and 11 occupied residential lots to the north. An engineering firm was retained to assess the condition of the parking garage. A report issued in February of 2017 determined that the garage is beyond its useful life and should be demolished at the earliest opportunity. The garage and the site soil tested positive for environmental conditions and a design consultant was retained to produce contract documents and assist in the permitting process. This project is for the demolition and disposal of the existing parking structure and the garage site remediation as required for the future surface parking project. The Stamford Campus Surface Parking will accommodate approximately 300 parking spaces with on-grade connectivity to Mill River Park. Construction completion is anticipated by the end of the Fall semester 2018.

North Eagleville Road Phase III

The North Eagleville Road Area Infrastructure Repair/Replacement and Upgrades project is intended to replace aging infrastructure along a portion of the North Eagleville Road corridor from the W.B. Young Building westerly to the Northwest Residences. The project implementation is in three phases of construction.

Phase III replaces and upgrades utilities in the North Eagleville Road Corridor from Storrs Road, westerly along North Eagleville Road to the western extremity of the project at the Northwest Residence Halls; northerly to the Towers Residence Complex and easterly to the College of Agriculture, Health and Natural Resources (CAHNR). Utilities included in the project scope include; steam and condensate return, electrical, water, storm and sanitary gravity sewer, a sanitary force main, and telecommunications. The project includes opportunities for landscape improvements and reconfiguration of North Eagleville Road within the project locus as defined by the University Master Plan approved in February 2015. Phase III is being implemented in two phases of construction over a period of three Summers/Falls 2016 through 2018. Phase IIIB will be completed in the summer of 2018, with some follow-up projected for the summer of 2019.

Phase IIIA focused on the area of Towers Residence Halls, the CAHNR campus east of Storrs Road and a portion of North Eagleville Road from Storrs Road west to the Lakeside Building and Northerly to the Towers Residential Complex. This phase replaced steam distribution and condensate return piping, electrical power distribution, telecommunications distribution, and a sanitary sewer force main. Mechanical room modifications to twenty-six buildings were included in this project to expedite condensate return to the Central Utility Plant for added energy savings. Phase IIIA is complete.

Phase IIIB focuses on North Eagleville Road from the Lakeside Building west to Hillside Road. This phase replaces steam distribution and condensate return piping, electrical power distribution, telecommunication distribution, and sanitary force main. Phase IIIB is implementing these improvements to provide for better pedestrian safety and better traffic coordination with Discovery Drive. Phase IIIB construction began in May 2017 and will complete in the summer of 2018, with some follow-up projected for the summer of 2019.

Engineering and Science Building

The School of Engineering is located in several buildings, five on the main Storrs campus and four at the Depot campus. The three oldest and least renovated buildings on the main campus were built between 1959 and 1987 and can no longer support emerging interdisciplinary engineering programs such as bioengineering and nanotechnology. A new five story Engineering and Science building is now located at the site of



the Old Central Warehouse with three floors of Engineering and two floors of Life Sciences

including the Institute for Systems Genomics. Construction began in June 2015 and was a phased completion. Floors two through four completed August 2017 and floors one and five will be completed in the spring of 2018. However, the project is substantially complete.

Equipment, Library Collections & Telecommunications

The enhancement of the University's infrastructure includes its instructional and scientific equipment. The equipment replacement category permits the University to replace outmoded items with state of the art laboratory devices and computers. The funding encompasses seven major categories: management information systems, computers, research equipment, instructional equipment, furnishings, operational and public safety support, and library materials.

Farm Buildings Repair/Replacement

The Spring Hill Farm Animal Biosafety Level 2 Facility is a new standalone vivarium/animal research facility. The facility will be located at the Spring Hill Farm along RT 195. Animal research to include poultry, swine and bovine. Construction is anticipated will begin in Spring 2018 with completion Fall 2018.

Fine Arts Phase II

Numerous planning and design studies performed since 1991 have evaluated the needs of the School of Fine Arts. In response to these studies, the Storrs Center initiative, and the dispersal of the School of Fine Arts (SFA) facilities throughout the Storrs and Depot campuses since 1991, a Master Plan has assessed the condition of the current facilities, updated the program requirements of the School, and made draft recommendations to guide the use of UCONN 2000 funds for the School. The scope of this project includes façade repair and replacement at the Drama and Drama-Music buildings and the addition of a 30,000 square foot production facility. It will centralize production functions into a multipurpose facility, which includes scene, stage, welding, lighting and costume shops. An added benefit is the creation of an interior light court at the heart of the School. The University selected an architectural team to provide existing conditions assessments, programming, design, and documentation and construction observation services. Bid drawings were completed in the Fall of 2017. Construction is expected to start in Spring 2018 with anticipated completion in the Fall 2019.

Hartford Relocation Acquisition/Renovations

Construction of the new UConn Hartford campus commenced in the Summer of 2015. The new main campus building is in a central location at the site of the historic Hartford Times Building in the downtown Front Street District of Adriaen's Landing. The historic building was restored and incorporated into the new design. The new campus includes classrooms, labs, faculty offices, tutoring centers, conference rooms, study rooms, break out rooms, café and staff offices. The new main building includes a central atrium space and a courtyard for outdoor

activities. The project also includes first floor retail spaces that activate the urban streetscape

and integrate the project with the existing Front Street commercial district. The project was completed in the Summer of 2017 and the campus welcomed students this past fall.

The University evaluated strategic partnerships with the neighboring institutions and businesses in order to avoid over-building and used underutilized existing space in



the market to supplement its new building. The University purchased a 32,000 square foot building at 38 Prospect Street and executed an operating and shared use agreement with the Hartford Public Library as other campus components. The 38 Prospect Street project completed construction in March 2017 and the Hartford Public Library fit out was completed in July 2017. The result is a neighborhood campus that helps to revitalize downtown Hartford.

Heating Plant Upgrade

The University completed an expansion to the existing heating plant, a new Cogeneration system, in 2006. At the time of construction, spaces to accommodate a future chiller and emergency generator were incorporated should the University require additional cooling and power. The advent of the NextGenCT program necessitates several internal updates to the plant, including condensate piping repairs, new controls, the additional chilled water generator and the emergency generator. A design team has been commissioned to prepare the plans and specifications for the emergency generator project. Construction has been delayed to 2018 due to code requirements that must be completed.

Jorgensen Renovation

This facility was constructed in 1956 for orchestra performances. Over the years, it has been modified to accommodate events and gatherings. The building contains five levels, including mezzanine levels above the basement and first floor. With a total of 76,408 square feet of space, the lower floor houses the Little Theatre, the Jorgensen Gallery, and a television studio. The upper floor contains a 2,600-seat auditorium, lobby areas, and support facilities. The two main air handlers, which provide HVAC to the main auditorium space, were replaced with two new rooftop units. This work was accomplished during summer 2016 and is complete except for the addition of a platform at the rooftop units to improve service access.

Law School Renovations/Improvements

In May 2000, as part of a plan to undertake renovations to the Starr building (former Law Library building), a facility program was developed for all original campus buildings. Starr Hall

(50,750 square feet), Chase Hall (19,500 square feet), Hosmer Hall (43,072 square feet) and Knight Hall (13,500 square feet) are office and classroom buildings on the Law School campus. These buildings are listed on the National Historic Register. The University has completed masonry restoration on Starr, Chase and Hosmer Halls and replacement of seating in the Davis courtroom as well as window replacements in Hosmer Hall. Future renovations to the remaining buildings will be completed as funding becomes available.



North Hillside Road Completion (aka Discovery Drive)

This project provides for the extension of Hillside Road by 5,300 linear feet to Route 44. The project also provides for related utilities including gas, electrical, water, sewer and telecommunications under the new extension. The project enhances access to the Storrs campus directly from Route 44 and provides relief from traffic congestion on Route 195. Additionally, both the road and accompanying utilities will permit future development of the North Campus that is envisioned as the primary area of expansion for the main campus, permitting new University buildings, residential capacity, and



public/private partnerships. The Town of Mansfield supported the road project. UCONN 2000 funds were augmented by \$5.8 million in Federal funds granted to the University for this project; as well as funds provided for the University's new Technology Park. Construction began in July 2014 and the road was opened to traffic in December 2015. Final landscaping was completed in the spring of 2016. The final part of the project is to convert 40 acres of woodland into farmland. The work began in September of 2016 with anticipated completion in Spring 2018.

Residential Life Facilities

This named project represents the overarching authorization to undertake activities to provide housing and dining facilities for the University's students. Although the quantity and the diversity of campus living arrangements were expanded under the first two phases of UCONN 2000, much remains to be done. A new residence hall was constructed in 2016 and renovations of the older dormitories and code improvements are continuously ongoing. Funding will support a restroom rehabilitation program that is part of a systematic project working with Residential Life to improve current dormitory amenities and other deferred maintenance needs in all of the residential and dining facilities.

Technology Quadrant Phase III

Public Act 14-98 provides funding in the amount of \$169.5 million for the UConn Technology Park project and allows this project to be managed through the authority of the UCONN 2000 program. This project provides for the development of the first building in a Technology Park located along Discovery Drive. The initial facility will consist of an 113,000 square foot Innovation Partnership Building that will house world-class equipment and offer shared

laboratories for use by industry scientists and business entrepreneurs as they work side-byside with the University's research faculty. Construction began in July 2015 and the initial building was completed in Summer 2017 with specialty labs completing in late 2017 and early 2018.



Other work in this project included development of underground utilities and an increase in the existing water supply for the University and the Town of Mansfield. The new water supply interconnection between the UConn system and the Connecticut Water Company's (CWC) system was completed in late Fall 2016.

<u>UConn Health</u>

Clinic Building Renovations

The existing clinical area of the Main Building will be partially renovated as part of the Bioscience Connecticut initiative. The focus of the renovations is the Dental School's teaching clinics and the Pat and Jim Calhoun Cardiology Center. The project is replacing outdated mechanical and electrical building infrastructure components. UConn Health and the architects began planning work in March



2013 and the construction began in June 2016. Phase 1 is complete.

Academic Building Addition and Renovations

Additional medical education space was needed to support the planned 30% increase in dental and medical student class sizes. As a result of detailed planning work, the education space was designed as an addition to and partial renovation of the existing Academic (A) building rather than the original concept which was a separate floor in the new bed tower. This approach provides a centralized location for the majority of the education activities. The project began construction in April 2015. The addition was completed in July 2016 and the renovations were completed in September 2017.

Deferred Maintenance/Code Compliance/ADA Compliance/Infrastructure Improvements & Renovation Lump Sum and Utility, Administrative and Support Facilities

Per statute, the "deferred maintenance" (DM) portion of the project name is defined as "repair of an infrastructure or structure that was not maintained, repaired or replaced in the usual course of maintenance and repair." In addition, the University intentionally designs projects to repair under-maintained facilities and infrastructure up to current standards and with necessary improvements to accommodate the current needs of the campus. Also, Public Act 17-2 from the June Special Session clarified the DM line item in statute and added a new definition to the law for "utility, infrastructure, administrative and support facilities," which will allow the University to construct these new facilities as needed. In general, projects in this named line fall into one or more of the following categories:

- Roof and exterior repairs
- Safety, code and ADA required improvements
- Building mechanical system improvements
- Utilities repair and upgrades
- General building renovations
- Roads, walks and grounds
- Environmental remediation

• New utility, infrastructure, administrative and support facilities.

FY 18 is the final year of funding for UConn Health. A facilities condition assessment is underway to quantify the remaining capital needs for UConn Health.

Equipment, Library Collections and Telecommunications

These funds support the UConn Health equipment, library collections and telecommunications infrastructure. More specifically, the project line covers computers, management information systems, research equipment, instructional equipment, furnishings, operational and public safety support, and library materials. Outmoded items must be replaced with equipment that is necessary to support research and instructional activities, maintain building compliance, conserve energy and provide a safe environment for the students, staff, and those who use UConn Health services. The Phase III total is \$101.9 million. FY18 marks the last year of funding for these funds.

Main Building Renovation

The UConn Health Main building includes areas used by the general public as well as research, academic and clinical space. The focus of this renovation is the building's research facility and major building mechanical systems. The facility consists of seven floors, which house over 200 research labs and support space, and four floors of mixed use that include classrooms,

student support spaces, operations support and mechanical spaces. Over the life of the building, no substantial renovations or upgrades have been undertaken.

The work for the Main Building Renovation focuses on UConn Health's largest research facility, the "L" (LAB) building, which houses over 280,000 square feet of research labs and support space. The renovations are being implemented via two separate projects. "Project 1" which renovated approximately 50% of the total space, is complete and the



Proposed Renovated Lab space in the Main Building

reconfigured labs are in use. The renovated labs are dramatically improved with larger, more flexible layouts that promote collaboration between and among researchers. The labs are also much more energy efficient because aged heating and air conditioning, electrical, and plumbing systems have been replaced with modern technologically advanced systems.

A second project, "Project 2," was included as part of the Bioscience Connecticut initiative. This project completes the lab renovation on the top four floors of the research area. The construction began in December 2015 and work was substantially complete in May 2017. Note that later phases of Project 2 are deferred pending funding from non-state bond fund sources.

UCONN 2000: SET-ASIDE CONTRACTOR

Public Act 99-241 called for, among other things, information regarding use of Connecticut owned businesses on UCONN 2000 program projects, including those owned by women and minorities ("set-aside" contractors). Since Fiscal Year 1996, construction and related contracts for the UCONN 2000 program totaled \$3.5 billion from all fund sources; \$2.8 billion is strictly

UCONN 2000 funds. As of July 2017, Connecticut businesses have accounted for \$2.30 billion of the total contracted dollars with "set-aside" general contractors and subcontractors accounting for \$723.9 million. Overall, small business participation has amounted to \$406.8 million, minority business participation has amounted to \$87.3 million, and women-owned business participation has amounted to \$230.8 million.

UCONN 2000: FINANCE

Pursuant to Section 10a-109x of the Connecticut General Statutes, the semi-annual report to the General Assembly is to provide, among other things, information on the number of projects and securities authorized, approved and issued; the payment of debt service requirements, and the payment of principal and interest on the UCONN 2000 securities; and the amount of investment earnings. This section provides that information.

During October 2017, the Connecticut General Assembly passed Public Act No. 17-2 and the Governor signed on October 31, 2017 "An Act Concerning the State Budget for the Biennium Ending June 30, 2019, Making Appropriations Therefor, Authorizing and Adjusting Bonds of the State And Implementing Provisions of the Budget" that which among other things, moved some of the authorized DSC bond funding from fiscal years 2018 through 2023 and added it to 2024, and the newly added fiscal years 2025, 2026 and 2027 (without changing total DSC funding); and changed the name of the UCONN 2000 project "Deferred Maintenance/Code Compliance/Infrastructure Improvements & Renovation Lump Sum" to "Deferred Maintenance/Code Compliance/ADA Compliance/ADA Compliance/Infrastructure Improvements & UCONN 2000 named project formally known as "Deferred Maintenance/Code/ADA Renovation Sum — Health Center" to the new UCONN 2000 project name of "Deferred Maintenance/Code Compliance/Infrastructure & Improvements Renovation Lump Sum and Utility, Administrative and Support Facilities" and UConn Health's UCONN 2000 project formally known as "Deferred Maintenance/Code/ADA Renovation Sum — Health Center" to the new UCONN 2000 project name of "Deferred Maintenance/Code Compliance/Infrastructure & Improvements Renovation Lump Sum and Utility, Administrative and Support Facilities Phase Phase

During the May 2016 Special Session, the Connecticut General Assembly passed Public Act No. 16-4 effective July 1, 2016 which among other things changed the name of the UCONN 2000 project "Deferred Maintenance/Code/ADA Renovation Lump Sum" to "Deferred Maintenance/Code Compliance/ADA Compliance/Infrastructure Improvements & Renovation Lump Sum" and also shifted \$26,000,000 of Debt Service Commitment authorizations from Fiscal Year 2017 to Fiscal Year 2018.

During May 2014, Governor Malloy signed Public Act 14-98 which clarified that the language in the UCONN 2000 legislation limiting UCONN 2000 debt applied only to the debt service commitment debt that the State pays and the limit does not apply to UCONN 2000 Special Obligation Student Fee Revenue bonds and other types of UCONN 2000 debt which the University and not the State pays. Public Act 14-5 was also signed in May 2014 and eliminated certain UCONN 2000 Act language that limited leasing outside the Storrs Campus.

In July 2013, Governor Malloy signed Public Act 13-233, "An Act Concerning Next Generation Connecticut", which extended the UCONN 2000 program another six years until Fiscal Year 2024; increased the statutory authorizations for the UCONN 2000 bonds secured by the State's debt service commitment by \$1.551 billion for a total of \$4,282,900,000; changed certain fiscal

year bond authorizations; added a new named project called "Academic and Research Facilities"; and also added the housing language to the "Stamford Campus Improvements/Housing" project.

In July 2011, Governor Malloy signed Public Act 11-75, "An Act Concerning the University of Connecticut Health Center", the Bioscience Connecticut initiative, which increased the statutory authorizations for the UCONN 2000 bonds secured by the State's debt service commitment by \$262,900,000 for a total of \$2,731,900,000; changed certain fiscal year bond authorizations; eliminated a prior provision relating to the \$100 million contribution of federal, private or other non-state money; and provided for funding to renovate research laboratory space and create additional business incubator space.

On August 25, 2011, the Governor signed Public Act 11-57 for creation of a world-class Technology Park on the Storrs Campus to serve as a cornerstone for a new Connecticut research triangle. The Technology Park is expected to generate hundreds of new jobs in Connecticut, encourage new business growth, and leverage millions of dollars in federal and private research funding. The Technology Park will link to UConn Health in Farmington and the Connecticut Bioscience Initiative to Yale University in New Haven, and others. A total of \$169.5 million of State General Obligation bond funding has been authorized by the State Bond Commission for the Technology Park. On August 26, 2011, the State Bond Commission authorized the first \$18 million of State General Obligation bonding to begin planning and design. On April 26, 2013, the State Bond Commission authorized the release of \$20 million in State General Obligation bonding to cover the purchase of equipment. On May 11, 2015, the State Bond Commission authorized the release of \$131.5 million in State General Obligation bonding to fund the construction of the new facility.

During the October 2011 special session, the Connecticut General Assembly adopted Public Act 11-2 which established the Connecticut Bioscience Collaboration Program (the "Collaboration") and authorized \$290,685,000 of State general obligation bonds to be issued over a ten-year period and to be deposited in the Connecticut Bioscience Collaboration Fund. The Collaboration will support the establishment of a bioscience cluster anchored by the Jackson Laboratory for Genomic Medicine, a research laboratory located on UCH's Farmington campus.

General Obligation Bonds

Section 10a-109 of the Connecticut General Statutes empowers the University to issue General Obligation Bonds secured by the State's Debt Service Commitment (sometimes referred to as "General Obligation Debt Service Commitment Bonds" or "GO-DSC Bonds"). These Bonds are issued pursuant to the General Obligation Master Indenture of Trust, dated as of November 1, 1995, between the University of Connecticut, as Issuer, and Fleet National Bank of Connecticut as Trustee (now U.S. Bank N.A.). The University's Board of Trustees on November 10, 1995, and the State Bond Commission on December 21, 1995 approved the Master Indenture of Trust. The Master Indenture was subsequently amended and approved by the University's Board of Trustees on September 26, 2003 and the State Bond Commission on December 19, 2003. The Board of Trustees and the Governor approve the subsequent Supplemental Indentures for each bond issue. The University and the Office of the State Treasurer, working in conjunction, manage the GO-DSC Bond sale process.

General Obligation Bond Issues Completed

As of December 1, 2017, there were 30 bond issues for the UCONN 2000 program including 10 refunding bond issues under the State's DSC. Pursuant to Section 10a-109g of the Connecticut General Statutes, the UCONN 2000 GO-DSC Bonds authorized, approved and issued to date are listed below:

UCONN 2000 GO-DSC Bo	nds Phase I, II & III		
Date of Issue	Par Amount	TIC ⁽¹⁾	Bond Issue
February 21, 1996	\$83,929,714.85	4.94%	1996 Series A
April 24, 1997	124,392,431.65	5.48%	1997 Series A
June 24, 1998	99,520,000.00	4.78%	1998 Series A
April 8, 1999	79,735,000.00	4.46%	1999 Series A
March 29, 2000	130,850,000.00	5.42%	2000 Series A
April 11, 2001	100,000,000.00	4.54%	2001 Series A
April 18, 2002	100,000,000.00	4.74%	2002 Series A ⁽²⁾
March 26, 2003	96,210,000.00	3.97%	2003 Series A ⁽³⁾
January 22, 2004	97,845,000.00	3.76%	2004 Series A ⁽⁴⁾
March 16, 2005	98,110,000.00	4.20%	2005 Series A ⁽⁵⁾
March 15, 2006	77,145,000.00	4.20%	2006 Series A ⁽⁶⁾
April 12, 2007	89,355,000.00	4.10%	2007 Series A ⁽⁷⁾
April 16, 2009	144,855,000.00	4.01%	2009 Series A ⁽⁸⁾
May 25, 2010	97,115,000.00	3.64%	2010 Series A ⁽⁹⁾
December 12, 2011	179,730,000.00	3.31%	2011 Series A ⁽¹⁰⁾
July 31, 2013	172,660,000.00	3.58%	2013 Series A ⁽¹¹⁾
April 22, 2014	109,050,000.00	3.37%	2014 Series A ⁽¹²⁾
April 16, 2015	220,165,000.00	3.09%	2015 Series $A^{(13)}$
April 21, 2016	261,510,000.00	2.76%	2016 Series A ⁽¹⁴⁾
January 19, 2017	<u>311,200,000.00</u>	3.42%	2017 Series A ⁽¹⁵⁾
Subtotal Phases I,II & III	\$2,673,377,146.50		
Refunding Bonds			
January 29, 2004	\$216,950,000.00	3.55%	2004 Series A Refunding (4)
March 15, 2006	61,020,000.00	4.17%	2006 Series A Refunding ⁽⁶⁾
April 12, 2007	46,030,000.00	4.19%	2007 Series A Refunding (7)
May 25, 2010	36,095,000.00	2.86%	2010 Series A Refunding ⁽⁹⁾
December 12, 2011	31,905,000.00	2.29%	2011 Series A Refunding ⁽¹⁰⁾
July 31, 2013	51,250,000.00	2.71%	2013 Series A Refunding $\binom{(11)}{(12)}$
April 22, 2014	92,940,000.00	1.41%	2014 Series A Refunding $\binom{(12)}{(12)}$
April 16, 2015	34,625,000.00	2.15%	2015 Series A Refunding $\binom{(13)}{(14)}$
April 21, 2016	80,425,000.00	1.70%	2016 Series A Refunding $\binom{(14)}{(15)}$
January 19, 2017	33,950,000.00	2.01%	2017 Series A Refunding ⁽¹⁵⁾
Subtotal Refunding Bonds	\$685,190,000.00		

Total GO-DSC Bonds <u>\$3,358,567,146.50</u>

⁽¹⁾ TIC is the true interest cost reflecting the interest rate for the time value of money across an entire bond issue.

- ⁽²⁾ The GO-DSC 2002 Series A Bonds provided \$994,688.03 directly to the Office of the State Treasurer.
- ⁽³⁾ The GO-DSC 2003 Series A Bonds par amount of \$96,210,000 plus \$3,790,000 of the original issue premium totaled \$100,000,000 available for projects.
- ⁽⁴⁾ The GO-DSC 2004 Series A Bonds new money and GO-DSC Refunding 2004 Series A Bonds were issued under a single Official Statement with a par amount of \$216,950,000. The GO-DSC 2004 new money bonds totaled \$100,000,000 for projects, funded by the \$97,845,000 par amount plus \$2,155,000 of the original issue premium; and the GO-DSC Refunding 2004 Series A Bonds provided \$223,160,000 for a refunding escrow. Additional proceeds, including premium, funded the refunding escrow and the costs of issuance.
- ⁽⁵⁾ The GO-DSC 2005 Series A Bonds totaled \$100,000,000 available for projects funded by the \$98,110,000 par amount plus \$1,890,000 of the original issue premium. Phase II authorizations accounted for \$50 million and Phase III for \$50 million.
- ⁽⁶⁾ The GO-DSC 2006 Series A Bonds new money and GO-DSC Refunding 2006 Series A Bonds were issued under a single Official Statement with a par amount of \$138,165,000. The GO-DSC 2006 Series A Bonds new money totaled \$79,000,000 available for projects, funded by the \$77,145,000 par amount plus \$1,835,000 of the original issue premium, and the GO-DSC Refunding 2006 Series A Bonds provided \$65,472,900 for a refunding escrow. Additional proceeds, including premium, funded the refunding escrow and the costs of issuance.
- ⁽⁷⁾ The GO-DSC 2007 Series A Bonds new money and GO-DSC Refunding 2007 Series A Bonds were issued under a single Official Statement with a par amount of \$135,385,000. The GO-DSC 2007 Series A Bonds new money totaled \$89,000,000 available for projects, and the GO-DSC Refunding 2007 Series A Bonds provided \$49,505,476.89 for a refunding escrow. Additional proceeds, including premium, funded the refunding escrow and the costs of issuance.
- ⁽⁸⁾ The GO-DSC 2009 Series A Bonds par amount of \$144,855,000 plus \$5,145,000 of the original issue premium totaled \$150,000,000 available for projects.
- ⁽⁹⁾ The GO-DSC 2010 Series A Bonds new money and GO-DSC Refunding 2010 Series A Bonds were issued under a single Official Statement with a combined par amount of \$133,210,000. The GO-DSC 2010 Series A Bonds new money par amount of \$97,115,000 plus \$7,885,000 of the original issue premium totaled \$105,000,000 available for projects; and the GO-DSC Refunding 2010 Series A Bonds par amount of \$36,095,000 plus \$2,609,428.69 of the original issue premium provided \$38,704,428.69 for the refunding escrow. Additional proceeds, including premium, funded the costs of issuance.
- ⁽¹⁰⁾ The GO-DSC 2011 Series A Bonds new money and GO-DSC Refunding 2011 Series A Bonds were issued under a single Official Statement with a combined par amount of \$211,635,000. The GO-DSC 2011 Series A Bonds new money par amount of \$179,730,000 plus \$20,700,000 of the original issue premium totaled \$200,000,000 available for projects; and the GO-DSC Refunding 2011 Series A Bonds par amount of \$31,905,000 plus \$4,936,565.62 of the original issue premium provided \$36,841,565.62 for the refunding escrow. Additional proceeds, including premium, funded the costs of issuance.
- ⁽¹¹⁾ The GO-DSC 2013 Series A Bonds new money and GO-DSC Refunding 2013 Series A Bonds were issued under a single Official Statement with a combined par amount of \$223,910,000. The GO-DSC 2013 Series A Bonds new money par amount of \$172,660,000 plus \$16,340,000 of the original issue premium totaled \$189,000,000 available for projects; and the GO-DSC Refunding 2013 Series A Bonds par amount of \$51,250,000 plus

\$6,978,911.08 of the original issue premium provided \$58,228,911.08 for the refunding escrow. Additional proceeds, including premium, funded the costs of issuance.

- ⁽¹²⁾ The GO-DSC 2014 Series A Bonds new money and GO-DSC Refunding 2014 Series A Bonds were issued under a single Official Statement with a combined par amount of \$201,990,000. The GO-DSC 2014 Series A Bonds new money par amount of \$109,050,000 plus \$10,950,000 of the original issue premium totaled \$120,000,000 available for projects; and the GO-DSC Refunding 2014 Series A Bonds par amount of \$92,940,000 plus \$6,573,683.06 of the original issue premium provided \$99,513,683.06 for the refunding escrow. Additional proceeds, including premium, funded the costs of issuance.
- ⁽¹³⁾ The GO-DSC 2015 Series A Bonds new money and GO-DSC Refunding 2015 Series A Bonds were issued under a single Official Statement with a combined par amount of \$254,790,000. The GO-DSC 2015 Series A Bonds new money par amount of \$220,165,000 plus \$29,835,000 of the original issue premium totaled \$250,000,000 available for projects; and the GO-DSC Refunding 2015 Series A Bonds par amount of \$34,625,000 plus \$5,654,495.56 of the original issue premium totaled \$40,279,495.56 deposited to the refunding escrow. Additional proceeds, including premium, funded the costs of issuance.
- ⁽¹⁴⁾ The GO-DSC 2016 Series A Bonds new money and GO-DSC Refunding 2016 Series A Bonds were issued under a single Official Statement with a combined par amount of \$341,935,000. The GO-DSC 2016 Series A Bonds new money par amount of \$261,510,000 plus \$38,490,000 of the original issue premium totaled \$300,000,000 available for projects; and the GO-DSC Refunding 2016 Series A Bonds par amount of \$80,425,000 plus \$10,056,693.44 of the original issue premium totaled \$90,481,693.44 deposited to the refunding redemption fund and/or escrow. Additional proceeds, including premium, funded the costs of issuance.
- ⁽¹⁵⁾ The GO-DSC 2017 Series A Bonds new money and GO-DSC Refunding 2017 Series A Bonds were issued under a single Official Statement with a combined par amount of \$345,150,000. The GO-DSC 2017 Series A Bonds new money par amount of \$311,200,000 plus \$38,800,000 of the original issue premium totaled \$350,000,000 available for projects; and the GO-DSC Refunding 2017 Series A Bonds par amount of \$33,950,000 plus \$3,010,192.04 of the original issue premium totaled \$36,960,192.04 deposited to the refunding redemption fund and/or escrow. Additional proceeds, including premium, funded the costs of issuance.

The twentieth series of UCONN 2000 GO-DSC Bonds issued to fund projects total \$2,673,377,146.50 in par value and provided \$2,844,000,000 for UCONN 2000 project spending (excluding the UCONN 2000 GO-DSC Refunding 2004, 2006, 2007, 2010, 2011, 2013, 2014, 2015, 2016 and 2017 Series A Bonds). The remaining balance, together with accrued interest and net original issue premium, funded the costs of issuance and deposits to the State Treasurer.

General Obligation Bonds – Projects

During Fiscal Year 2005, the University finished Phase I and Phase II and initiated Phase III of the UCONN 2000 project authorizations secured by the State's DSC. The act provides for a total of \$4,282,900,000 of UCONN 2000 bonds secured by the State's DSC. As of December 1, 2017, the following projects totaling \$3,146,400,000.00 have been authorized to receive GO-DSC Bond proceeds:

Phases I & II	Authorized
Agricultural Biotechnology Facility Completion	3,000,000.00
Agricultural Biotechnology Facility	9,400,000.00
Alumni Quadrant Renovations	11,183,623.91
Avery Point Marine Science Research Center-Phase I	30,000,000.00
Avery Point Marine Science Research Center-PhaseII	7,254,246.03
Avery Point Renovation	4,875,717.46
Benton State Art Museum Addition	700,000.00
Business School Renovation	7,958,470.42
Central Warehouse New	6,933,751.77
Chemistry Building	53,062,000.00
Deferred Maintenance & Renovation Lump Sum	40,798,259.65
Deferred Maintenance & Renovation Lump Sum Balance	117,386,096.72
East Campus North Renovations	7,382,604.53
Equipment, Library Collections & Telecommunications	60,500,000.00
Equipment, Library Collections & Telecommunications Completion	105,812,000.00
Gant Plaza Deck	7,287,174.10
Gentry Renovation	9,664,596.69
Grad Dorm Renovations	2,928,227.59
Heating Plant Upgrade	9,969,000.00
Hilltop Dormitory Renovations	8,176,528.89
Ice Rink Enclosure	3,280,000.00
International House Conversion/(a.k.a. Museum of Natural History)	886,134.00
Litchfield Agricultural Center-Phase I	1,000,000.00
Mansfield Apartments Renovation	2,071,000.00
Mansfield Training School Improvements	3,500,000.00
Monteith Renovation	444,348.00
Music Drama Addition *	7,400,000.00
North Campus Renovation	10,996,050.15
North Superblock Site & Utilities	7,668,000.00
Northwest Quadrant Renovation-Phase I	2,001,000.00
Northwest Quadrant Renovation-Phase II	30,000,000.00
Parking Garage-North	9,658,000.00
Pedestrian Walkways/(a.k.a. Fairfield Road Pedestrian Mall)	6,074,000.00
School of Business	25,652,366.00
School of Pharmacy	88,609,000.00
Shippee/Buckley Renovations	6,920,000.00
South Campus Complex	12,251,000.00

Stamford Downtown Relocation-Phase I	55,781,471.55
Student Union Addition	44,622,633.00
Technology Quadrant-Phase IA	39,993,000.00
Technology Quadrant-Phase II	34,120,000.00
Torrey Life Science Renovation	251,109.43
Towers Renovation	17,950,243.11
Underground Steam & Water Upgrade	6,000,000.00
Underground Steam & Water Upgrade Completion	6,000,000.00
Waring Building Conversion	11,452,000.00
Waterbury Property Purchase	200,000.00
West Campus Renovations	519,507.20
White Building Renovation	2,427,268.80
Wilbur Cross Building Renovation	<u>19,999,571.00</u>
TOTAL PHASE I & II PROJECTS	\$962,000,000.00

* Board of Trustees added Project 2/22/2001

Phase III - Storrs and Regional Campuses	Authorized
Academic and Research Facilities	67,407,429.00
Arjona and Monteith (new classroom buildings)	128,518,947.28
Avery Point Campus Undergraduate and Library Building	10,461,245.77
Avery Point Renovation	8,429,576.54
Beach Hall Renovations	5,150,972.33
Benton State Art Museum Addition	2,903,508.88
Biobehavioral Complex Replacement	3,589,141.00
Bishop Renovation	2,480,140.83
Deferred Maintenance/Code Compliance/ADA Compliance/Infrastructure Improvements	
& Renovation Lump Sum and Utility, Administrative and Support Facilities	397,060,243.66
Engineering Building (with Environmental Research Institute)	93,412,822.00
Equipment, Library Collections & Telecommunications	145,591,656.00
Family Studies (DRM) Renovation	2,868,306.20
Farm Buildings Repairs/Replacement	6,408,304.09
Fine Arts Phase II	11,128,424.00
Floriculture Greenhouse	6,691,798.67
Gant Building Renovations	13,184,018.00
Gentry Completion	9,628,208.95
Hartford Relocation Acquisition/Renovation	140,000,000.14
Heating Plant Upgrade	15,283,897.00
Intramural, Recreational and Intercollegiate Facilities	31,009,920.63
Jorgensen Renovation	3,934,474.58
Koons Hall Renovation/Addition	1,530,057.00
Lakeside Renovation	3,800,000.00
Law School Renovations/Improvements	16,691,342.94

Manchester Hall Renovation	772,577.13
Mansfield Training School Improvements	3,014,780.00
Natural History Museum Completion	500,000.00
North Hillside Road Completion	8,200,000.00
Old Central Warehouse *	126,000.00
Parking Garage #3	75,214.27
Psychology Building Renovation/Addition	24,337,399.00
Residential Life Facilities	137,772,476.01
School of Pharmacy/Biology Completion	6,000,000.00
Stamford Campus Improvements/Housing	1,533,703.00
Storrs Hall Addition	14,664,091.44
Student Union Addition	13,000,000.00
Support Facility (Architectural and Engineering Services)	16,583.05
Torrey Renovation Completion and Biology Expansion	1,530,373.00
Torrington Campus Improvements	369,156.42
Waterbury Downtown Campus	1,858,022.00
West Hartford Campus Renovations/Improvements	6,774,305.19
Young Building Renovation/Addition	23,790,884.00
Total – Storrs & Regionals Project List	\$1,371,500,000.00

UConn Health

TOTAL GO-DSC BONDS: PHASE I, II AND III PROJECTS	\$3,146,400,000.00
TOTAL PHASE III PROJECTS	\$2,184,400,000.00
Total – UConn Health Project List	\$812,900,000.00
The University of Connecticut Health Center New Construction and Renovation	388,257,001.00
Support Building Addition/Renovation	100,000.00
Research Tower	68,098,997.00
Planning and Design Costs	25,000,000.00
Medical School Academic Building Renovation	39,792,488.00
Main Building Renovation	118,905,675.00
Library/Student Computer Center Renovation	1,266,459.97
Equipment, Library Collections and Telecommunications - Health Center	103,429,390.00
Dental School Renovation	3,525,000.00
Renovation Lump Sum and Utility, Administrative and Support Facilities – Health Center	48,623,523.12
Deferred Maintenance/Code Compliance/ADA Compliance/Infrastructure & Improvements	
CLAC Renovation Biosafety Level 3 Lab	15,901,465.91

TOTAL GO-DSC BONDS: PHASE I, II AND III PROJECTS

* The Old Central Warehouse was added by PA-07-108 effective 7-1-2007

General Obligation Bonds – Refundings

Pursuant to Section 10a-109 of the Connecticut General Statutes, the University may issue refunding securities. The University achieved a total of \$50.6 million in gross debt services savings for Connecticut taxpayers by issuing several series of GO-DSC Refunding Bonds as follows.

On January 29, 2004, the University achieved \$15.2 million in debt service savings for Connecticut taxpayers through the \$216,950,000 of UCONN 2000 GO-DSC Refunding 2004 Series A Bonds. Proceeds pre-refunded \$223,160,000 of the portions of the 1996, 1997, 1998, 2000, 2001 and 2002 UCONN 2000 GO-DSC Bonds. Debt service savings amounted to \$15,215,582.84 on a gross cash debt service savings basis or \$10,117,718.77 on a net present value basis (4.53% savings over refunded bonds debt service) spread across fiscal years 2004 to 2020.

On March 15, 2006, the University achieved \$4.0 million in debt service savings through the issuance of \$61,020,000 of UCONN 2000 GO-DSC Refunding 2006 Series A Bonds. Proceeds pre-refunded \$61,675,000 of the portions of the 1998, 1999, 2000, 2001 and 2002 UCONN 2000 GO-DSC Bonds. Debt service savings amounted to \$4,003,734.09 on a gross cash debt service savings basis or \$2,495,916.47 on a net present value basis (3.94% savings over refunded bonds debt service) spread across fiscal years 2006 to 2020.

On April 12, 2007, the University achieved \$1.7 million in debt service savings through the issuance of \$46,030,000 of UCONN 2000 GO-DSC Refunding 2007 Series A Bonds. Proceeds pre-refunded \$46,695,000 of the portions of the 2002 and 2003 UCONN 2000 GO-DSC Bonds. Debt service savings amounted to \$1,680,056.23 on a gross cash debt service savings basis or \$1,387,269.87 on a net present value basis (2.97% savings over refunded bonds debt service) spread across fiscal years 2008 to 2022.

On May 25, 2010, the University achieved \$1.8 million in debt service savings through the issuance of \$36,095,000 of UCONN 2000 GO-DSC Refunding 2010 Series A Bonds. Proceeds pre-refunded \$35,885,000 of portions of the 1999, 2001, 2003 and 2004 UCONN 2000 GO-DSC Bonds. Debt service savings amounted to \$1,791,739.17 on a gross cash debt service savings basis or \$1,470,720.91 on a net present value basis (4.1% savings over refunded bonds debt service) spread across fiscal years 2011 to 2021.

On December 12, 2011, the University achieved \$1.9 million in debt service savings through the issuance of \$31,905,000 of UCONN 2000 GO-DSC Refunding 2011 Series A Bonds. Proceeds pre-refunded \$33,735,000 of portions of the 2003 and 2004 UCONN 2000 GO-DSC Bonds. Debt service savings amounted to \$1,918,938.89 on a gross cash debt service savings basis or \$1,680,287.49 on a net present value basis (5.0% savings over refunded bonds debt service) spread across fiscal years 2011 to 2021.

On July 31, 2013, the University achieved \$4.8 million in debt service savings through the issuance of \$51,250,000 of UCONN 2000 GO-DSC Refunding 2013 Series A Bonds. Proceeds pre-refunded \$54,375,000 of portions of the 2004 and 2005 UCONN 2000 GO-DSC Bonds. Debt service savings amounted to \$4,768,953.75 on a gross cash debt service savings basis or \$3,982,216.07 on a net present value basis (7.3% savings over refunded bonds debt service) spread across fiscal years 2014 to 2024.

On April 22, 2014, the University achieved \$8.5 million in debt service savings through the issuance of \$92,940,000 of UCONN 2000 GO-DSC Refunding 2014 Series A Bonds. Proceeds refunded \$97,930,000 of portions of the 2004 and 2005 UCONN 2000 GO-DSC Bonds. Debt service savings amounted to \$8,491,280.28 on a gross cash debt service savings basis or \$7,697,944.62 on a net present value basis (7.9% savings over refunded bonds debt service) spread across fiscal years 2015 to 2025.

On April 16, 2015, the University achieved \$4.9 million in debt service savings through the issuance of \$34,625,000 of UCONN 2000 GO-DSC Refunding 2015 Series A Bonds. Proceeds refunded \$38,550,000 of certain maturities of the 2006 UCONN 2000 GO-DSC Bonds. Debt service savings amounted to \$4,944,870.51 on a gross cash debt service savings basis or \$4,281,359.73 on a net present value basis (11.1% savings over refunded bonds debt service) spread across fiscal years 2016 to 2026.

On April 21, 2016, the University achieved \$ 7.8 million in debt service savings through the issuance of \$80,425,000 of UCONN 2000 GO-DSC Refunding 2016 Series A Bonds. Proceeds refunded \$46,535,000 of certain maturities of the 2006 UCONN 2000 GO-DSC Refunding Bonds and pre-refunded \$42,000,000 of certain maturities of the 2007 UCONN 2000 GO-DSC Bonds. Debt service savings amounted to \$8,489,980.00 on a gross cash debt service savings basis or \$7,751,484.82 on a net present value basis (8.8% savings over refunded bonds debt service) spread across fiscal years 2017 to 2027.

On January 19, 2017, the University achieved \$3.8 million in debt service savings through the issuance of \$33,950,000 of UCONN 2000 GO-DSC Refunding 2017 Series A Bonds. Proceeds refunded \$36,095,000 of the 2007 UCONN 2000 GO-DSC Refunding Bonds 2018 to 2022 maturities. Debt service savings amounted to \$3,763,591.11 on a gross cash debt service savings basis or \$3,295,890.33 on a net present value basis (9.1% savings over refunded bonds debt service) spread across fiscal years 2018 to 2022.

Special Obligation Student Fee Revenue Bonds

UCONN 2000 also authorizes the University to issue Special Obligation Revenue bonds. Unlike the UCONN 2000 GO-DSC Bonds that are paid from the State's General Fund, debt on the Special Obligation Bonds are paid from certain pledged revenues of the University as defined in the particular bond series indenture.

A Special Capital Reserve Fund may be established for UCONN 2000 Special Obligation bond issues only if the Board of Trustees determines that the Special Obligation bond issue is self-sufficient as defined in the Act. The self-sufficiency finding by the University must be submitted to and confirmed as not unreasonable or arbitrary by the State Treasurer prior to issuance of the bonds. Once approved, the Special Capital Reserve Fund is funded at issuance by the University to meet the minimum capital reserve requirement.

Special Obligation Student Fee Revenue Bond Issues Completed

The UCONN 2000 Special Obligation Student Fee Revenue ("SO-SFR") Bonds authorized, approved and issued to date are listed below.

SO-SFR Bonds have been issued pursuant to the Special Obligation Indenture of Trust, dated as of January 1, 1997, between the University as Issuer and U.S. Bank N.A. as successor to State

Street Bank & Trust as Trustee ("the Special Obligation Master Indenture"). The Board of Trustees approved the Master Indenture on November 8, 1996. The University's Board of Trustees and the Governor approve the subsequent Supplemental Indentures for each Special Obligation bond issue.

There have been six bond issues, including three refundings, pursuant to the Student Fee Revenue Bond Indenture that are not secured by the State's DSC. The University and the Office of the State Treasurer, working in conjunction, manage the Special Obligation Bond sale process. UCONN 2000 SO-SFR Bonds issued to date are summarized below:

UCONN 2000 SO-SFR Bonds

Date of Issue	Par Amount	<u>TIC (1)</u>	Bond Issue
February 4, 1998	\$ 33,560,000	5.08%	1998 Series A (2)
June 1, 2000	\$ 89,570,000	6.02%	2000 Series A (2)
February 14, 2002	\$ 75,430,000	4.94%	2002 Series A (2)
February 27, 2002	\$ 96,130,000	4.89%	Refunding 2002 Series A
June 16, 2010	\$ 47,545,000	3.14%	Refunding 2010 Series A
December 13, 2012	\$ 87,980,000	2.44%	Refunding 2012 Series A

- (1) TIC is the true interest cost reflecting the interest rate for the time value of money across an entire bond issue. The UCONN 2000 Special Obligation Bonds are generally issued for an approximate 30-year final maturity, compared to a 20-year final maturity for the GO-DSC Bonds; hence the TIC may appear relatively higher for Special Obligation Bonds.
- ⁽²⁾ All of the new money bonds are no longer outstanding.

On February 4, 1998, the University issued \$33,560,000 of UCONN 2000 Student Fee Revenue 1998 Series A Bonds with a final maturity of November 15, 2027. The Special Obligation First Supplemental Indenture was also dated January 1, 1997 and authorized the issuance of bonds up to a principal amount not to exceed \$30,000,000 for construction of the South Campus Residence and Dining Hall, plus amounts necessary to fund a Special Capital Reserve Fund ("SCRF") and provide for costs of issuance. The University managed the issuance and sale of these bonds and realized a favorable true interest cost over the term. Debt service for these bonds is paid from pledged revenues as further defined in the Indenture of Trust. Such pledged revenues also help support future operation and maintenance costs for facilities built or renovated through UCONN 2000.

On June 1, 2000, the University issued \$89,570,000 of the UCONN 2000 Student Fee Revenue 2000 Series A Bonds pursuant to the Special Obligation Master Indenture and the SO-SFR Bonds Second Supplemental Indenture dated as of May 1, 2000. Bond proceeds funded \$87,000,000 of construction for the Hilltop Dormitory, Hilltop Student Rental Apartments, and Parking Garage South. They also provided for capitalized interest and costs of issuance. The \$89,570,000 Student Fee Revenue 2000 Series A Bonds were defeased in substance on February 27, 2002, as further described below, and are no longer reflected as outstanding debt on the University's financial statements.

On February 14, 2002, the University issued \$75,430,000 of the UCONN 2000 Student Fee Revenue 2002 Series A Bonds pursuant to the Special Obligation Master Indenture and the SO-SFR Bonds Fourth Supplemental Indenture dated as of November 16, 2001. Bond proceeds funded \$72,180,000 of construction for the Alumni Quadrant Renovations, Shippee/Buckley Renovations, East Campus North Renovations, Towers Renovations (including Greek Housing), and North Campus Renovations (including North Campus Student Suites and Apartments).

Special Obligation Student Fee Revenue Bonds - Projects

To date, ten projects have been authorized to receive \$374,180,000,000 of the UCONN 2000 SO-SFR Bond proceeds (some of these projects were also supported by General Obligation bonds or other funding) as follows:

Phase I & II	Authorized & Issued
Alumni Quadrant Renovations	7,000,000.00
East Campus North Renovations	1,000,000.00
Hilltop Dormitory New	21,000,000.00
Hilltop Student Rental Apartments	42,000,000.00
North Campus Renovation	45,000,000.00
(including North Campus Student Suites and Apartments)	
Parking Garage-South	24,000,000.00
Shippee/Buckley Renovations	5,000,000.00
South Campus Complex	30,000,000.00
Towers Renovations (including Greek Housing)	14,180,000.00
TOTAL SO-SFR BONDS: PHASE I AND II PROJECTS	\$189,180,000.00
Phase III	Authorized SFR 2018*

Phase III	Authorized SFR 2018*
Intramural, Recreational and Intercollegiate Facilities	185,000,000.00
TOTAL SO-SFR BONDS: PHASE I, II AND III PROJECTS	\$374,180,000.00

*Bonds not yet issued.

Special Obligation Student Fee Revenue Bonds - Refundings

Pursuant to Section 10a-109 of the Connecticut General Statutes, the University may issue refunding securities. The University achieved a total of \$44.9 million in gross debt service savings (\$34.2 million net present value) for Connecticut taxpayers by issuing three series of SO-SFR Refunding Bonds as follows.

On February 27, 2002, the University achieved debt service savings of \$3,553,672 on a gross cash debt service savings basis or \$2,383,106 on a net present value basis (3.036% savings over refunded bonds debt service) through its issuance of \$96,130,000 of the UCONN 2000 Student Fee Revenue Refunding 2002 Series A Bonds. The bonds were issued pursuant to the Special Obligation Master Indenture and the SO-SFR Bonds Third Supplemental Indenture, dated as of February 1, 2002. Proceeds were used to take advantage of favorable market conditions to advance refund and defease in substance all of the \$89,570,000 of Student Fee Revenue 2000 Series A Bonds outstanding. Proceeds were deposited with the Trustee bank in an irrevocable escrow fund sufficient to satisfy future debt service and call premiums on the prior issue.

On June 16, 2010, the University achieved debt service savings of \$9,479,927 on a gross cash debt service savings basis or \$7,211,753 on a net present value basis (9.915% savings over refunded bonds debt service) (including the free up of \$2,126,425 of SCRF amounts), through its issuance of \$47,545,000 of the UCONN 2000 Student Fee Revenue Refunding 2010 Series A Bonds. The bonds were issued pursuant to the Special Obligation Master Indenture and the SO-SFR Bonds Third Supplemental Indenture, dated as of February 1, 2002. Proceeds were used to take advantage of favorable market conditions to refund, advance refund and defease in substance \$51,305,000 of prior bonds (including \$25,140,000 of the Student Fee Revenue 1998 Series A Bonds and \$26,165,000 of the Student Fee Revenue 2002 Series A Bonds outstanding). The par amount of \$47,545,000 plus \$4,267,926 of the original issue premium and \$2,126,425 from the 1998 Special Capital Reserve Fund release were deposited with the Trustee bank in a \$53,939,351.28 irrevocable escrow fund to satisfy future debt service and call premiums on the prior issues.

On December 13, 2012 the University achieved debt service savings of \$31,861,282.50 on a gross cash debt service savings basis or \$26,701,078.58 on a net present value basis (25.2% savings over refunded bonds debt service) spanning fiscal years 2013 thru 2030 by issuing \$87,980,000 of the UCONN 2000 Student Fee Revenue Refunding 2012 Series A Bonds. We achieved a stunning Total Net Present Value Savings of \$26,701,078.58 or 25.2% of the refunded principal. Working in conjunction with the Office of the State Treasurer, the University negotiated a remarkable all in True Interest Cost of 2.48 % which is the lowest interest rate for a single bond issue in the history of the program. We refunded \$106,030,000 of prior bonds including \$32,430,000 of the SO-SFR 2002A new money bonds (all of the outstanding), and \$73,600,000 of the SO-SFR Refunding 2002 A bonds (all of the outstanding). The par amount of \$87,980,000 plus \$19,690,291.67 of the original issue premium were deposited with the Trustee bank in a \$107,670,291.67 irrevocable escrow fund to satisfy future debt service and call premiums on the prior issues. The bonds were issued pursuant to the Special Obligation Master Indenture and the Special Obligation Student Fee Revenue Bonds Third Supplemental Indenture, dated as of February 1, 2002.

<u>UCONN 2000 Heating Plant Upgrade Tax-Exempt Governmental Lease Purchase</u> <u>Agreement for the Cogeneration Facility</u>

Pursuant to Section 10a-109 of the Connecticut General Statutes, the University may issue other UCONN 2000 securities pursuant to other financing documents. The Board of Trustees authorized \$81,900,000 of UCONN 2000 debt in the form of a Heating Plant Upgrade Tax-Exempt Governmental Lease Purchase Agreement ("Heating Plant Upgrade GLPA") secured by the University's general obligation for the Cogeneration facility portion of the UCONN 2000 Heating Plant Upgrade project on the Storrs Campus.

This \$81,900,000 of UCONN 2000 debt was not issued under the UCONN 2000 General Obligation or Special Obligation Indentures of Trust, but was entered into under certain separately negotiated documents and agreements in two parts. On December 18, 2003, the University entered into a privately placed \$75,000,000 Heating Plant Upgrade GLPA with a reported nominal interest rate of 4.42% compounded monthly to finance the design and construction of a combined heat and power plant. On August 15, 2005, the University amended the agreement for an additional Heating Plant Upgrade GLPA of \$6,900,000 at a 5.09% interest rate compounded monthly (resulting in a combined interest rate of approximately 4.5%).

The Heating Plant Upgrade is a UCONN 2000 Act listed project and the funding, in addition to the \$81.9 million, has also included UCONN 2000 General Obligation Debt Service Commitment Bonds proceeds. The cogeneration facility is a linchpin of the University's commitment to energy efficiency and generates much of the needs for electrical power, heating and cooling on the Storrs campus. Cost avoidance achieved through the construction and operation of the facility is expected to provide funds to pay the debt service.

The Tax-Exempt Governmental Lease Purchase Agreement is not rated by the credit rating agencies but, as UCONN 2000 debt, it is weighted in their credit rating analysis of the UCONN 2000 General Obligation and Special Obligation programs.

UCONN 2000 Heating Plant Upgrade GLPA- Refundings

Pursuant to the financing documents the University renegotiated the interest rate on the original financings of the Heating Plant Upgrade GLPAs and achieved a total of \$7.4 million in gross debt service savings (\$5.0 million net present value) for Connecticut taxpayers through two separate transactions.

During July 2013, the University achieved gross debt service savings of \$5.2 million by negotiating a lower interest rate amendment to the UCONN 2000 Heating Plant Upgrade-Cogeneration Facility Tax-Exempt Governmental Lease Purchase Agreement. The interest rate was lowered, effective in the August 29, 2013 monthly payment, from 4.42% on the original \$75 million loan, and 5.09% on the original \$6.9 million loan, to 3.22% on both. The combined remaining balance of the loans was approximately \$59 million. The amendment achieved combined gross nominal debt service savings of \$5,168,392.06 million or \$3,238,326.69 (4.2%) on a net present value basis over the remaining 12 years and 5 months of the original financing.

During November 2016 the University achieved gross debt service savings of \$2.2 million by negotiating another lower interest rate amendment to the UCONN 2000 Heating Plant Upgrade-Cogeneration Facility Tax-Exempt Governmental Lease Purchase Agreement. The interest rate was lowered a full 100 basis points to 2.22% from 3.22% on the outstanding \$45.1 million balance for a debt service nominal savings of \$2,246,699.46 or present value savings of \$1,758,933.37 (3.9% as a percentage of par) over the remaining term. Monthly debt service payments which UConn pays for out of its own resources were reduced by \$20,802.76 or about \$249,633.06 a year. The new rate is effective January 2017 and will extend over the original term of the loan ending on 12/29/2025 (approximately nine years).

UCONN 2000 Residential Life Facilities – Nathan Hale Inn Promissory Taxable Note

On December 1, 2016, the UCONN 2000 Residential Life Facilities – Nathan Hale Inn Promissory Taxable Note was fully paid off and retired.

<u>Background</u>: On April 29, 2015, the Board of Trustees authorized \$5,500,000 of UCONN 2000 debt in the form of a taxable Promissory Note secured by the University's general obligation for that portion of the UCONN 2000 Residential Life Facilities project used to purchase the Nathan Hale Inn on the Storrs Campus. The Governor approved the financing on May 19, 2015.

On July 1, 2015, with Webster Bank the University entered into a privately placed \$5,376,712.73 principal amount at a 6.84% interest rate known as "UCONN 2000 Residential Life Facilities (Nathan Hale Inn) Promissory Note (Taxable)" which was secured by the general obligation of

the University with an approximate 18-month maturity (August 1, 2015 to December 1, 2016). The note's debt service payments are \$44,989.20 monthly with a balloon payment due on December 1, 2016. The UCONN 2000 Residential Life Facilities (Nathan Hale Inn) Promissory Note (Taxable) was issued pursuant to certain separately negotiated (by the University with Webster Bank) documents and agreements. UCONN 2000 bond counsel reviewed the process. The note was not issued pursuant to the UCONN 2000 General Obligation or Special Obligation Indentures of Trust.

UCONN 2000 DEBT SERVICE

Pursuant to Section 10a-109x of the Connecticut General Statutes, the Semiannual Report to the General Assembly is to list the payment of debt service requirements and the payment of principal and interest on the UCONN 2000 securities.

DEBT SERVICE: General Obligation Debt Service Commitment Bonds

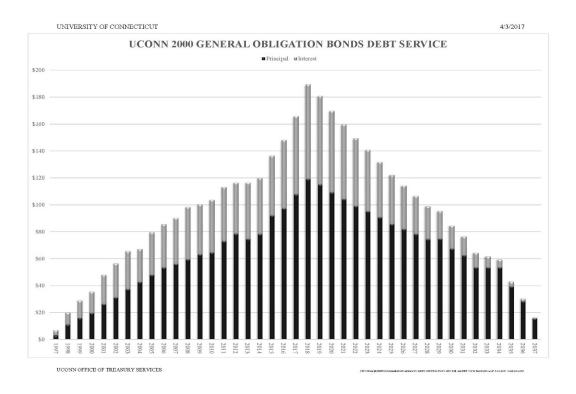
The State General Fund pays the debt service and any arbitrage rebate due on the University's GO-DSC Bonds.

As of December 1, 2017:

- Since the program's inception in 1996, total UCONN 2000 GO-DSC debt service (which is paid by the state) amounted to \$3,909.1 million, representing \$2,641.9 million of principal and \$1,267.1 million of interest (including the Refunding Bonds but net of refunded debt).
- Of this amount, debt service of \$1,853.0 million, representing \$1,145.6 million of principal and \$707.4 million of interest (including capital appreciation bonds) has been paid.
- Future debt service requirements at this time amount to \$2,056.1 million representing \$1,496.4 million of principal and \$559.7 million of interest (including capital appreciation bonds).

For the fiscal year ending June 30, 2017, the DSC paid for the University's GO-DSC Bonds amounted to \$165.8 million (representing \$107.9 million of principal and \$57.9 million of interest).

As of December 1, 2017, the following graph shows UCONN 2000 GO-DSC debt service by fiscal year including refunding issues, but net of refunded.



DEBT SERVICE: Special Obligation Student Fee Revenue Bonds

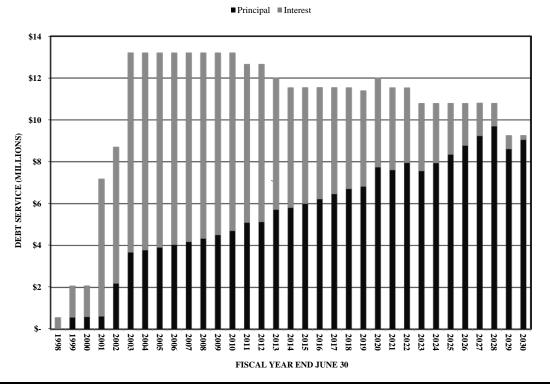
The University is responsible for paying the debt service and any arbitrage rebate due on its Special Obligation debt. All other things equal, the Special Obligation bonds incur proportionally more interest expense because they are generally issued for terms of up to approximately thirty years compared to twenty years for the GO-DSC Bonds. The longer term of the bonds (up to 30 years) generally reflects the long term debt cost of the assets financed by the bonds being spread more evenly over the annual benefits received by the student populations utilizing the assets.

As of December 1, 2017:

- Total UCONN 2000 SO-SFR debt service (which is paid by the University) amounted to \$351.3 million, representing \$183.3 million of principal and \$168.0 million of interest (including the SO-SFR Refunding 2002, 2010 and 2012 Series A Bonds but net of refunded debt service).
- Of this amount, the University had paid debt service of \$219.0 million representing \$84.0 million of principal and \$135.0 million of interest.
- Debt service remaining totals \$132.2 million comprising \$99.2 million of principal and \$33.0 million of interest (including capital appreciation bonds).

For the fiscal year ending June 30, 2017, the University paid, from its own resources, SO-SFR Bond debt service of \$11.6 million (representing \$6.5 million of principal and \$5.1 million of interest).

As of December 1, 2017, the following graph shows UCONN 2000 SO-SFR Bond debt service by fiscal year including refunding issues, but net of refunded.



UCONN 2000 SPECIAL OBLIGATION STUDENT FEE REVENUE BONDS DEBT SERVICE

DEBT SERVICE: UCONN 2000 Heating Plant Upgrade GLPA

The University is responsible for paying the debt service for the Heating Plant Upgrade Tax-Exempt Governmental Lease Purchase Agreement. Originally, there were two financing tranches providing a total of \$81,900,000 of funding for the UCONN 2000 Heating Plant Upgrade the Storrs Campus cogeneration facility for the project on the Storrs Campus. Tax-Exempt Governmental Lease Purchase Agreement debt service payments commenced on January 29, 2006.

Originally, debt service was to be paid in 240 monthly installments of approximately \$517,135 (which over the life of the financing would have totaled \$124,112,424 comprising \$42,212,424 of interest and \$81,900,000 of principal).

During July 2013, the University negotiated and amended the agreement to the lower rate of 3.22% providing for the (at that time) remaining 149 monthly installments to be lowered to approximately \$482,448, which over the life of the financing, totals to debt service of \$118,944,031 comprising \$37,044,031 of interest and \$81,900,000 of principal.

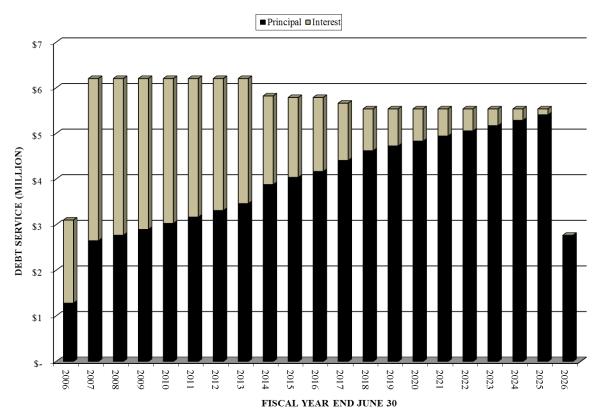
During November 2016, the University renegotiated and amended the agreement to a lower interest rate of 2.22% providing for the remaining 79 monthly installments to be lowered to approximately \$461,645.13 effective January 29, 2017. Following this amendment over the life of the financing total debt service now totals \$116,697,331.91 comprising \$34,797,331.91 of interest and \$81,900,000.00 of principal.

As of December 1, 2017:

- Total UCONN 2000 Heating Plant Upgrade Tax-Exempt Governmental Lease Purchase Agreement debt service (which is paid for by the University) amounted to \$116.7 million representing \$81.9 million of principal and \$34.8 million of interest, (post both refinancings to lower rates).
- The University had paid down the Tax-Exempt Governmental Lease Purchase Agreement debt service by \$71.9 million representing \$41.0 million of principal and \$30.9 million of interest.
- Remaining debt service amounts to \$44.8 million representing \$40.9 million of principal and \$3.9 million of interest.

For the fiscal year ending June 30, 2017, the University paid from its own resources Tax-Exempt Governmental Lease Purchase Agreement debt service of \$5.7 million (representing \$4.4 million of principal and \$1.3 million of interest).

As of December 1, 2017, the following graph shows the UCONN 2000 Heating Plant Upgrade Tax-Exempt Governmental Lease Purchase Agreement (for the cogeneration plant) debt service by fiscal year.





DEBT SERVICE: UCONN 2000 Residential Life Facilities (Nathan Hale Inn) Promissory Note (Taxable)

The UCONN 2000 Residential Life Facilities (Nathan Hale Inn) Promissory Note (Taxable) was retired on December 1, 2016. Over the eighteen month term, the University paid total debt service of \$5.9 million representing \$5.4 million of principal and \$.5 million of interest.

Investment of Debt Proceeds - Management, Investment and Earnings

The proceeds of the sale by the University of any bonds are part of the Trust Estate established under the General Obligation Master Indenture of Trust with the Trustee Bank as security for bondholders. Consequently, the University holds all of the bond proceeds at the Trustee Bank, with this exception: the Costs of Issuance account funded by the University's GO-DSC Bonds may be held and invested by the State Treasurer's Office in a segregated account. The Special Obligation Master Indenture has similar Trust Estate provisions. The Trustee Bank holds all of the Special Obligation bond proceeds received at issuance including the Costs of Issuance account.

Prior to June 1998, all UCONN 2000 GO-DSC Bond proceeds were deposited with the Office of the State Treasurer and treated like state bond proceeds, including payments made to vendors through the Office of the State Comptroller. Subsequently, the Office of the Attorney General opined that the University, and not the State, issues UCONN 2000 bonds. Accordingly, upon advice of bond counsel and in conformity with the Master Indenture of Trust, GO-DSC Bond construction fund proceeds were deposited to the Trustee Bank and disbursed as directed by the University pursuant to the Indenture. The UCONN 2000 GO-DSC Bond proceeds for costs of issuance are still treated like State bond proceeds and deposited with the Office of the State Treasurer and disbursed through the Office of the State Comptroller.

The Indentures of Trust provide that the University is authorized and directed to order each disbursement from the Construction Account held by the Trustee upon a certification filed with the Trustee bank and, in the case of the DSC bonds, the State Treasurer. The Indentures provide that such certification shall be signed by an Authorized Officer of the University and include certain disbursement information. Once the Authorized Officer certification filings are made, the University can directly disburse payments.

The investment of tax-exempt debt proceeds is heavily regulated by the Internal Revenue Service, the relevant Indentures of Trust with bondholders, Connecticut law, and other regulatory restrictions. In addition to meeting those requirements, the University's general investment policy is to balance an appropriate risk-return level, heavily weighted towards safety of assets, with estimated cash flow needs and liquidity requirements. The University is also mindful that the rating agencies, bond buyers, and bond insurers often weigh the quality of an issuer's investment portfolio.

Bond proceeds form part of the Trust Estate established with the Trustee Bank as security for bondholders. To date, the University has directed the Trustee Bank to invest any DSC construction fund proceeds in the State Treasurer's Short Term Investment Fund ("STIF") which is "AAAm" rated by Standard and Poor's and offers daily liquidity and historically attractive risk-adjusted yields. The State Treasurer's Office wishes to hold and invest the University's GO-DSC funded Costs of Issuance account, a much smaller account. The GO-DSC Refunding, 2004, 2006, 2007, 2010, 2011, 2013, 2014, 2015, 2016 and 2017 Series A Bond proceeds, other than the costs of issuance, are/were deposited with by the Trustee Bank to immediately redeem bonds or invest in irrevocable escrow funds, which are invested in U.S. Treasury Securities and/or U.S. Treasury State and Local Government Securities ("SLGS") and cash pursuant to the indenture and respective Escrow Agreements.

It has been the University's practice to invest all of the Special Obligation new money bond proceeds, including the debt service funds, in dedicated STIF accounts, with the exception of the 1998 Special Obligation Special Capital Reserve Fund which at times had also been invested in longer term "AAA" rated federal agencies' fixed income Investment Obligations as defined in the Special Obligation Indenture of Trust.

The SO-SFR Refunding 2002, 2010 and 2012 Series A Bond proceeds, other than the costs of issuance and debt service accounts that were invested in STIF, were deposited with the Trustee Bank in their respective irrevocable Escrow Accounts, which were invested in U.S. Treasury State and Local Government Securities ("SLGS"), and cash pursuant to the Escrow Agreement.

The University's GO-DSC Bond proceeds investment earnings are retained and recorded by the State Treasurer's Office and do not flow to the University or to the Trustee Bank. The University's Special Obligation bond investment earnings are part of the pledged revenues and are directly retained by the Trustee Bank to pay debt service on the bonds, and may also be used to flow to other Trustee bond accounts, if necessary, pursuant to the Indenture of Trust. Fiscal year end June 30, 2017, UCONN 2000 SO-SFR Bond funds (not including the refunding escrows) investment earnings amounted to \$4,216.75 (cash basis).

Investment earnings on the SO-SFR Bonds Refunding Escrow Accounts flow to their respective irrevocable escrows and are used by the Trustee Bank to meet debt service payments and redeem the defeased bonds. Similarly, investment earnings on the GO-DSC Refunding Escrow Accounts flow to each respective irrevocable escrows and are used by the Trustee Bank to meet debt service payments and redeem the defeased bonds.

On December 29, 2005, the University received \$15,847,241.65 representing the last advance of the \$81,900,000 of funds to the University under the Tax-Exempt Governmental Lease Purchase Agreement for the Heating Plant Upgrade Cogeneration facility. These funds, and the related investment income, are for uses related to the Cogeneration financing and were deposited in a dedicated STIF account. During December 2006, part of the remaining proceeds, representing the initial December 18, 2003 financing, was yield restricted by investing it in a dedicated Tax Exempt Proceeds Fund. All of the Tax-Exempt Governmental Lease Purchase Agreement proceeds have been spent.

Future UCONN 2000 Debt Issuance

The University has issued the entire \$962 million of UCONN 2000 Phase I & II authorizations for the General Obligation bonds secured by the State's DSC.

UCONN 2000 Phase III, as amended, provides for an additional \$3,320,900,000 of funding with University General Obligation bonds secured by the State's Debt Service Commitment. Of this

amount, as of December 1, 2017, \$2,184,400,000 of Phase III has been authorized by the Board of Trustees and the Office of the Governor, of which \$302,400,000 is authorized but unissued.

During Spring 2018, the University tentatively plans to issue new money UCONN 2000 GO-DSC Bonds. Additionally, the University plans on issuing about one new money bond issue annually thereafter.

From time to time, the University might also issue refunding and/or other new money bonds for its General Obligation or Special Obligation bond programs.

As of December 1, 2017, \$185,000,000 of Phase III has been authorized by the Board of Trustees in the Fifth Supplemental Special Obligation Student Fee Revenue Bonds, and approved by the Office of the Governor of which all is authorized and unissued. Accordingly, during calendar year 2018, the University plans to issue Special Obligation securities for certain projects such as Intramural, Recreational and Intercollegiate Facilities providing that there is financial self-sufficiency capacity and aggregate pledged revenues sufficient to meet requirements of the Special Obligation Indenture

Additionally, while there are no new Board of Trustee authorizations at this time, the University could enter into other types of tax-exempt or taxable financings pursuant to the UCONN 2000 Act. Market conditions and other factors could also lead to the issuance of refunding debt for General Obligation, Special Obligation, or other debt in the future.

Credit Ratings

The capital markets have recognized the tangible benefits to the state's economy of meeting the infrastructure and educational goals of the program, as well as the University's success in implementing them. A good credit rating not only provides the state and the University with less expensive access to the capital markets but also supports the state's quality reputation among investors. A University milestone occurred in 2002 with the achievement of the high-grade "double A" credit-rating category from Moody's Investors Service for its Special Obligation bonds.

On May 12, 2017 Fitch announced that its credit rating for the outstanding University of Connecticut General Obligation Debt Service Commitment Bonds was revised to a rating of "A" from "A+" following a downgrade of State General Obligation bonds.

On May 15, 2017 Moody's Investors Service announced that its credit rating for the outstanding University of Connecticut General Obligation Debt Service Commitment Bonds was revised to a rating of "A1" from "Aa3" following a downgrade of State General Obligation bonds.

The UCONN 2000 Special Obligation Student Fee Revenue Bonds as of June 30, 2017 were rated "AA-" by Standard & Poor's and "Aa2" by Moody's Investors Service (Moody's placed the rating under credit review for possible downgrade on May 18, 2017). Fitch Investors Service does not have an underlying rating for the University's Special Obligation bonds.

On July 24, 2017 Moody's Investors Service downgraded University of Connecticut's (UConn) Special Obligation Student Fee Revenue Bonds to "Aa3" from "Aa2" with a negative outlook.

The UCONN 2000 GO-DSC Bonds as of December 1, 2017, were rated "AA-" by S&P Global, "A1" by Moody's Investors Service, and "A" by Fitch Investors Service.

In addition to the underlying credit ratings, in the past municipal bond insurance from FGIC, MBIA and FSA have secured certain maturities of several of the above bond issues. Originally, the insurance provided "AAA" credit ratings. In the past decade the bond insurers experienced a series of changes including credit rating downgrades and other changes. At times, this has resulted in the UCONN 2000 bonds underlying credit ratings exceeding the credit ratings for certain bond insurers. As a result, people are advised to check with the credit rating agencies for the most recent bond insurer ratings.

UCONN 2000 Debt Reflected On Audited Financial Statements

UCONN 2000 financings are debt obligations of the University, as the issuer, and are reflected on UConn's financial statements accordingly. For example, the Special Obligation bonds, the Tax-Exempt Governmental Lease Purchase Agreement, and the UCONN 2000 Residential Life Facilities (Nathan Hale Inn) Promissory Note (Taxable) (prior to being paid off and retired by December 1, 2016) debt are shown as liabilities on the University's financial statements and the related capital improvements are shown as assets. The University is the issuer and ultimately responsible for the UCONN 2000 General Obligation Bonds which also fund certain assets at UConn Health, and consequently are also partially reflected on UConn Health's financial statements as further discussed below.

Phase III of the Act authorizes the University to fund projects for the UConn Health with, among other sources, UCONN 2000 GO-DSC Bonds and the University has done so. Accordingly, the UCONN 2000 GO-DSC Phase III project proceeds and any unspent debt proceeds are reflected on both UConn's and UConn Health's financial statements. As bonds are issued, the amount of the commitment for UConn Health is recorded as an offset to revenue on UConn's financial statements in the University's Other Changes in Net Position section of the Statements of Revenues, Expenses, and Changes in Net Position for the unspent portion of the bonds due to UConn Health. Correspondingly, UConn Health records that portion of UCONN 2000 bond issuance proceeds for UConn Health in the capital appropriation line in UConn Health's Statements of Revenues, Expenses, and Changes in Net Position. A corresponding receivable is recorded for the unspent portion of the bonds. The State's DSC for interest on the UCONN 2000 General Obligation bonds is included in Non-Operating Revenues (Expenses) section of the Statements of Revenues, Expenses, and Changes in Net Position.

UCONN 2000: Private Financial Support

For the first six months of fiscal year 2018 the Foundation raised \$42.7 million in new gifts and commitments, \$26.8 million designated to endowed accounts and \$15.9 million to restricted.

- Peter J. Werth, Jr, HON 2015 pledged \$22.5 million for entrepreneurship and innovation.
- An anonymous donor donated equipment appraised for \$1.2 million to the School of Engineering.

UCONN 2000 IN CYBERSPACE

Information about UCONN 2000 is available on the World Wide Web via the UCONN 2000 home page. The address: <u>http://reports.uconn.edu/uconn2000reports/</u>

The website contains all previous legislative updates to the Governor and the General Assembly (Progress Reports), the four-year Progress Report, the original UCONN 2000 proposal and UCONN 2000 project updates.

FY18 Revised Capital Spending Plan Approved Projects*

UCONN 2000 - Storrs & Regional Campuses		
Academic and Research Facilities		1 500 000
Babbidge Library Renovations		1,500,000
Gant Building STEM Renovations STEM Research Center Science 1		32,000,000
		7,600,000
Other Deferred Maintenance/Code/ADA/Infrastructure & Renc	wation	3,803,037
North Eagleville Road Infrastructure Repair/Repl & U		23,007,678
Northwest Science Quad Infrastructure - P1	bgrades - r S	12,500,000
Northwest Science Quad Infrastructure - P2		1,000,000
Northwest Science Quad Supplemental Utility Plant		2,000,000
Parking Deck		2,000,000
Programmatic Renovations		2,747,128
Southwest Campus Infrastructure Upgrade		4,000,000
Stamford Garage Demo & Replacement Lot		14,379,000
Other		10,612,664
Engineering Building		6,999,275
Equipment, Library Collections & Telecommunications		11,775,160
Farm Buildings - BSL2 Replacement		1,371,907
Hartford Relocation Acquisition/Renovation		18,290,001
•	of Storrs & Regional Campuses	
UCONN 2000 - UConn Health	wation	
Deferred Maintenance/Code/ADA/Infrastructure & Renc		549,150
Repairs to Facilities Exteriors, Elevators & Infrastructu Other	lie	100,000
Equipment, Library Collections & Telecommunications		1,475,000
		35,000,000
Electronic Medical Record System Implementation UCH Medical School Academic Building Renovation		745,000
UCH New Construction and Renovation		749,874
Clinical Renovations - C Building		5,795,126
Clinical Renovations - C Bunuing	Subtotal of UConn Health	
Total UCONN 2000 State Bond Funds		\$ 200,000,000
University Funds		
Access, Appearance & Safety Repairs & Improvements		6,175,000
Energy Services Performance Contract - Phase I		9,052,000
Facilities Repairs & Improvements		6,406,250
Recreation Center		32,980,000
Recreation Center Infrastructure Improvements		1,000,000
Other	-	2,000,000
Total University Funds		\$ 57,613,250
	-	\$ 257,613,250

*Projects less than \$500,000 are approved by UConn administrative committee.

Project	FY05-FY17	Revised FY18	FY19-FY27	Total Phase III
Academic and Research Facilities	\$ 22,504,392	\$ 44,903,037	\$ 496,263,197	\$ 563,670,626
Arjona and Monteith (new classroom buildings)	128,518,947	-	-	128,518,947
Avery Point Campus Undergraduate & Library Building	10,461,246	-	-	10,461,246
Avery Point Renovation	8,429,577	-	-	8,429,577
Beach Hall Renovations	5,150,972	-	-	5,150,972
Benton State Art Museum Addition	2,903,509	-	-	2,903,509
Biobehavioral Complex Replacement	3,589,141	-	-	3,589,141
Bishop Renovation	2,480,141	-	-	2,480,141
Deferred Maintenance/Code Compliance/ADA				
Compliance/Infrastructure Improvements & Renovation Lump Sum				
and Utility, Administrative and Support Facilities-UCH	324,813,774	72,246,470	487,421,358	884,481,602
Engineering Building	86,413,547	6,999,275	-	93,412,822
Equipment, Library Collections & Telecommunications	133,816,496	11,775,160	84,785,812	230,377,468
Family Studies (DRM) Renovation	2,868,306	-	-	2,868,306
Farm Buildings Repairs/Replacement	5,036,397	1,371,907	-	6,408,304
Fine Arts Phase II Floriculture Greenhouse	11,128,424	-	16,128,374	27,256,798 6,691,799
	6,691,799 13,184,018	-	-	6,691,799
Gant Building Renovations Gentry Renovation & Completion	9,628,209	-	-	9,628,209
Hartford Relocation Acquisition/Renovation	121,709,999	- 18,290,001	-	140,000,000
Heating Plant Upgrade	15,283,897	18,290,001	17,000,000	32,283,897
Intramural, Recreational & Intercollegiate Facilities	31,009,921		17,000,000	31,009,921
Jorgensen Renovation	3,934,475			3,934,475
Koons Hall Renovation/Addition	1,530,057	_	-	1,530,057
Lakeside Renovation	3,800,000	-	-	3,800,000
Law School Renovations/Improvements	16,691,343	-	-	16,691,343
Manchester Hall Renovation	772,577	-	_	772,577
Mansfield Training School Improvements	3,014,780	-	3,201,258	6,216,038
Natural History Museum Completion	500,000	-	-	500,000
North Hillside Road Completion	8,200,000	-	-	8,200,000
Old Central Warehouse Renovation	126,000	-	-	126,000
Parking Garage #3	75,214	-	-	75,214
Psychology Building Renovation/Addition	24,337,399	-	-	24,337,399
Residential Life Facilities	137,772,476	-	18,700,000	156,472,476
School of Pharmacy/Biology	6,000,000	-	-	6,000,000
Stamford Campus Improvements/Housing	1,533,703	-	-	1,533,703
Storrs Hall Addition	14,664,091	-	-	14,664,091
Student Union Addition	13,000,000	-	-	13,000,000
Support Facility (Architectural & Engineering Services)	16,583	-	-	16,583
Torrey Life Science Renovation & Completion	1,530,373	-	-	1,530,373
Torrington Campus Improvements	369,156	-	-	369,156
Waterbury Downtown Campus	1,858,022	-	-	1,858,022
West Hartford Campus Renovations/Improvements	6,774,305	-	-	6,774,305
Young Building Renovation/Addition	23,790,884	-	-	23,790,884
SUBTOTAL FOR STORRS & REGIONAL CAMPUS	\$ 1,215,914,150	\$ 155,585,850	\$ 1,123,500,000	\$ 2,495,000,000
CLAC Renovation Biosafety Level 3 Lab Deferred Maintenance/Code Compliance/ADA	15,901,466	-	-	15,901,466
Compliance/Infrastructure Improvements & Renovation Lump Sum				
and Utility, Administrative and Support Facilities-UCH	47 074 272	640 150		19 622 522
Dental School Renovation	47,974,373 3,525,000	649,150	-	48,623,523 3,525,000
Equipment, Library Collections & Telecommunications-UCH		26 475 000	13,000,000	
Library/Student Computer Center Renovation	66,954,390 1,266,460	36,475,000	13,000,000	116,429,390 1,266,460
Main Building Renovation	118,905,675		-	118,905,675
Main Building Renovation Medical School Academic Building Renovation	39,047,488	745,000	-	39,792,488
Planning & Design Costs	25,000,000		-	25,000,000
Research Tower	68,098,997		-	68,098,997
Support Building Addition/Renovation	100,000		-	100,000
UCH New Construction and Renovation	381.712.001	6.545.000	-	388.257.001
UCH New Construction and Renovation SUBTOTAL FOR UCONN HEALTH	381,712,001 \$ 768,485,850	6,545,000 \$ 44,414,150	- \$ 13,000,000	388,257,001 \$ 825,900,000

EXHIBIT C

POLICIES: SELECTION AND ACQUISITION OF PROFESSIONAL SERVICES

Section 10a-109d (5) of the Connecticut General Statutes authorizes the University to contract with professionals to plan, design and supervise UCONN 2000 projects and other capital projects.

- 1. The Executive Vice President for Administration and Chief Financial Officer has the responsibility for the administration of these policies. Authority for their implementation may be delegated to appropriate operating departments and/or individuals.
- 2. A selection committee shall be appointed to select professional services for each project in accordance with university policies and procedures.
- 3. The selection committee shall develop the rating and evaluation criteria.
- 4. The contract shall be negotiated in consultation with the University Master Planner and Chief Architect or with the Associate Vice President for Campus Planning Design and Construction for the Health Center.
- 5. Changes in scope that affect the cost of the project must be approved by the Executive Vice President for Administration and Chief Financial Officer, or as delegated to appropriate operating departments and/or individuals.

EXHIBIT D

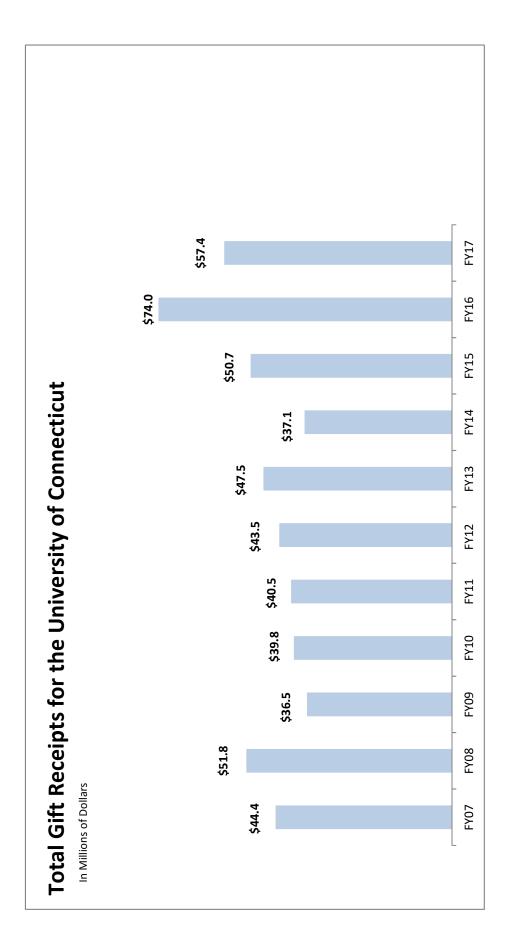
POLICIES: PRE-QUALIFICATION AND SELECTION OF CONTRACTORS

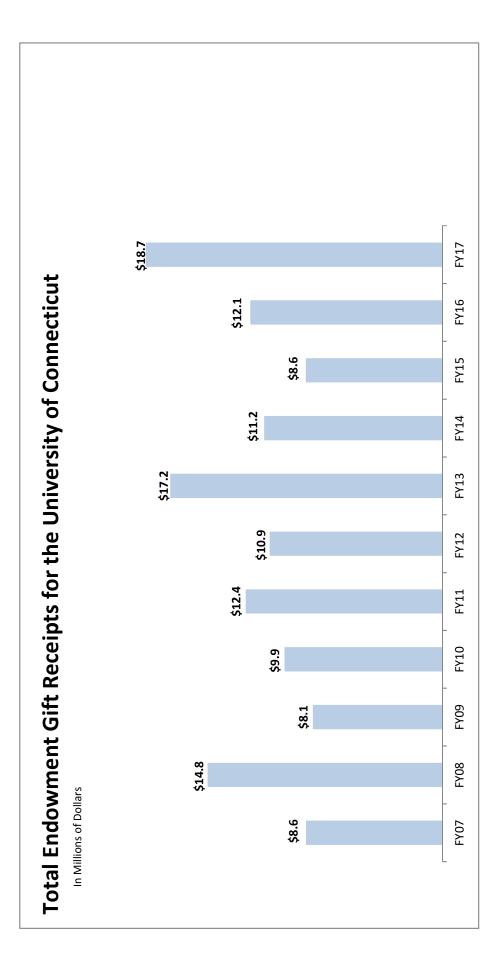
Section 10a-109n (c) (2) of the Connecticut General Statutes authorizes the University to contract with construction firms for the building of UCONN 2000 projects and other capital projects.

- 1. The Executive Vice President for Administration and Chief Financial Officer has the responsibility for the administration of these policies. Implementing authority may be delegated to appropriate operating departments.
- 2. Pre-qualification shall be required of all bidders for projects over \$100,000.
- 3. Objective written criteria for pre-qualification of firms shall be developed.
- 4. A list of pre-qualified contractors shall be developed on a project basis. Firms will be evaluated on written criteria, including but not limited to: (1) the firm's previous experience with similar projects, (2) the firm's financial ability to complete the project, (3) the firm's ability to post surety bonds, (4) evaluation of the firm's integrity, (5) a determination that the firm has no conflict of interest in connection with the project, (6) technical ability, (7) managerial ability and (8)whether a contractor or one of their subcontractors on one of their previous projects has been in compliance with the provisions of Part III of Chapter 557 and Chapter 558 during the previous five calendar years.
- 5. Pre-qualified firms shall be invited to bid upon a specific contract. Contracts shall be awarded to the lowest responsible bidder who conforms to the University's standards for the project.
- 6. If it is in the best interest of the University and the State of Connecticut, all bids may be rejected and the contracting process reopened.
- 7. The University may negotiate with any pre-qualified contractor that is currently under contract for incorporation work under exigent circumstance. This new work need not be related to the original contract. The new work shall be of a similar nature as the basic contract.
- 8. Exigent circumstances include work necessary to:
 - a. Prevent loss of grant income or other revenue
 - b. Produce additional revenue or grant income
 - c. Insure renovations are complete for new faculty and staff members
 - d. Provide for safety and health of the University Community
 - e. Comply with any Federal or State laws or regulations

- f. Insure timely and orderly completion of UCONN 2000 or 21st Century UConn Projects.
- 9. The Executive Vice President for Administration and Chief Financial Officer shall approve use of the exigency provision for an individual job based upon a written recommendation from the University Master Planner and Chief Architect or by the Associate Vice President for Campus Planning Design & Construction as designee for the Health Center
- 10. The negotiations may be conducted with any contractor or contractors currently performing one of the following types of contracts; lump sum, design build or construction manager at risk.
- 11. The University Master Planner and Chief Architect or by the Associate Vice President for Campus Planning Design & Construction as designee for the Health Center will prepare a price negotiations memorandum detailing the basis for the award.
- 12. The Executive Vice President for Administration and Chief Financial Officer shall also stipulate whether the added work shall be incorporated into the contract by change order or be consummated as a new contract.







- PHASE I
ICONN 2000
STATUS: U
SOURCES &
DJECT FUND (
PR

(November 30, 2017)

Project Description	Total Project Funding*	UCONN 2000 DSC Bonds	University Revenue Bonds	Other State Bonds	Federal/Research Funds	Operating Funds	Private Funds	Project Status
Agriculture Biotechnology Facility	\$13,341,445	\$9,400,000		\$2,457,550	\$1,483,895			Complete
Avery Point Marine Science Research Center: Phase I	\$35,531,445	\$30,000,000		\$5,318,000		\$213,445		Complete
Babbidge Library	Project not funded in UCONN 2000.	n UCONN 2000.						
Benton State Art Museum Addition	\$2,322,839	\$700,000				\$30,313	\$1,592,526	Complete
Chemistry Building	\$56,862,291	\$53,062,000		\$3,691,144		\$109,147		Complete
Deferred Maintenance & Renovation Lumpsum ^A	\$40,798,260	\$40,798,260						Complete
Equipment, Library Collections & Telecommunications ^A	\$60,500,000	\$60,500,000						Complete
Gant Plaza Deck	\$5,458,000	\$3,516,000		\$1,942,000				Complete
Hartford Relocation Feasibility Study	Project not funded in UCONN 2000.	n UCONN 2000.						
Heating Plant Upgrade	\$11,157,272	\$9,969,000		\$700,000		\$488,272		Complete
Ice Rink Enclosure	\$4,044,001	\$3,280,000		\$222,407		\$541,594		Complete
Litchfield Agricultural Center: Phase I	\$1,515,682	\$1,000,000				\$515,682		Complete
Mansfield Apartments Renovation	\$2,784,899	\$2,071,000		\$713,899				Complete
North Superblock Site & Utilities	\$7,668,000	\$7,668,000						Complete
Northwest Quadrant Renovation: Phase I	\$2,001,000	\$2,001,000						Complete
Parking Garage - North	\$9,658,000	\$9,658,000						Complete
Pedestrian Spinepath & Walkways (aka Fairfield Road Pedestrian Mall)	\$6,074,000	\$6,074,000						Complete
School of Business	\$21,059,000	\$19,559,000					\$1,500,000	Complete
School of Pharmacy	\$3,956,000	\$3,856,000		\$100,000				Complete
South Campus Complex	\$48,339,432	\$12,251,000	\$30,000,000	\$2,621,219		\$3,467,213		Complete
Stamford Downtown Relocation: Phase I	\$72,374,188	\$55,781,472		\$14,000,000		\$2,592,716		Complete
Technology Quadrant: Phase IA	\$68,758,146	\$37,903,000		\$2,199,900		\$28,655,246		Complete
Underground Steam & Water Upgrade: Phase I	\$6,000,000	\$6,000,000						Complete
University Programs Building (aka Visitor's Center)	\$1,556,471					\$6,471	\$1,550,000	Complete
Waring Building Conversion	\$916,000	\$916,000						Complete
Waterbury Property Purchase	\$200,000	\$200,000						Complete
White Building Renovation	\$2,641,008	\$2,427,269		\$213,739				Complete
Wilbur Cross Building Renovation	\$3,409,000	\$3,409,000						Complete
Totals	\$488,926,378	\$382,000,000	\$30,000,000	\$34,179,858	\$1,483,895	\$36,620,099	\$4,642,526	

 * Reflects project funding received as of November 30, 2017. $^{\rm A}$ In some cases, certain projects have been supplemented with other fund sources.

- PHASE II
ATUS: UCONN 2000
SOURCES & STATU
PROJECT FUND

(November 30 2017)

							(Nove	(November 30, 2017)
Project Description	Total Project Funding*	UCONN 2000 DSC Bonds	University Revenue Bonds	Other State Bonds	Federal/Research Funds	Operating Funds	Private Funds	Project Status
Agricultural Biotechnology Facility Completion	\$13,707,876	\$3,000,000			\$8,676,360	\$2,031,516		Complete
Alumni Quadrant Renovations	\$18,183,624	\$11,183,624	\$7,000,000					Complete
Avery Point Marine Science Research Center: Phase II	\$7,254,246	\$7,254,246						Complete
Avery Point Renovation	\$4,875,717	\$4,875,717						Complete
Business School Renovation: Phase II	\$10,907,241	\$7,958,470				\$270,457	\$2,678,314	Complete
Central Warehouse New	\$10,848,752	\$6,933,752		\$3,915,000				Complete
Deferred Maintenance & Renovation Lumpsum ^A	\$117,386,097	\$117,386,097						Complete
East Campus North Renovations	\$8,382,605	\$7,382,605	\$1,000,000					Complete
Equipment, Library Collections & Telecommunications ^A	\$105,812,000	\$105,812,000						Complete
Gant Plaza Deck	\$3,771,174	\$3,771,174						Complete
Gentry Renovation	\$10,446,418	\$9,664,597				\$723,921	\$57,900	Complete
Grad Dorm Renovations	\$2,928,228	\$2,928,228						Complete
Hilltop Dormitory New	\$21,009,042		\$21,000,000			\$9,042		Complete
Hilltop Dorm Renovations	\$8,456,164	\$8,176,529				\$279,635		Complete
Hilltop Student Rental Apartments	\$42,000,000		\$42,000,000					Complete
	\$886,134	\$886,134						Complete
Mansfield Training School Improvements: Phase II	\$3,500,000	\$3,500,000						Complete
Monteith Renovation	\$444,348	\$444,348						Complete
Music Drama Addition	\$16,784,314	\$7,400,000		\$9,311,618		\$72,696		Complete
North Campus Renovation	\$12,937,389	\$10,996,050				\$1,941,339		Complete
North Campus Renovation (including North Campus Student Suites & Apts)	\$47,150,508		\$45,000,000			\$2,150,508		Complete
Northwest Quadrant Renovation: Phase II	\$30,123,843	\$30,000,000				\$123,843		Complete
Parking Garage - South	\$27,942,928		\$24,000,000			\$3,942,928		Complete
School of Business	\$6,762,725	\$6,093,366				\$218,463	\$450,896	Complete
School of Pharmacy	\$84,753,000	\$84,753,000						Complete
Shippee/Buckley Renovations	\$11,920,000	\$6,920,000	\$5,000,000					Complete
Student Union Addition: Phase II	\$57,141,753	\$44,622,633				\$12,519,120		Complete
Technology Quadrant: Phase IA	\$2,090,000	\$2,090,000						Complete
Technology Quadrant: Phase II	\$34,434,179	\$34,120,000				\$314,179		Complete
Torrey Life Science Renovation & Completion	\$251,109	\$251,109						Complete
Towers Renovation	\$27,378,195	\$17,950,243	\$2,180,000			\$7,247,952		Complete
Towers Renovation (Including Greek Housing)	\$12,704,501	\$0	\$12,000,000			\$704,501		Complete

PROJECT FUND SOURCES & STATUS: UCONN 2000 - PHASE II

(November 30, 2017)

	I otal Project Funding*	UCONN 2000 DSC Bonds	University Revenue Bonds	Other State Bonds	Federal/Research Funds	Operating Funds Private Funds		Project Status
Underground Steam and Water Upgrade & Completion: Phase II	\$6,000,000	\$6,000,000						Complete
Waring Building Conversion \$10	\$10,536,000	\$10,536,000						Complete
Waterbury Campus Relocation \$27	\$27,238,315			\$22,000,000		\$1,540,999	\$3,697,316	Complete
West Campus Renovations	\$519,507	\$519,507						Complete
Wilbur Cross Renovation \$16	\$16,596,296	\$16,590,571				\$5,725		Complete
Totals \$824	\$824,064,228	\$580,000,000	\$159,180,000	\$35,226,618	\$8,676,360	\$34,096,824	\$6,884,426	

* Reflects project funding received as of November 30, 2017.

 $^{\rm A}$ In some cases, certain projects have been supplemented with other fund sources.

Ξ
ш
S
Ŧ
٩
'
ğ
UCONN 200(
z
Z
8
ŏ
ö
Š
T T
È
S
õ
CES & STATU:
0
SOUR
5
ົດ
ξ
Ľ
H
ECT FUND (
S
ROJ
Б

Project Description	Total Project Funding*	UCONN 2000 DSC Bonds	University Revenue Bonds	Other State Bonds	Federal/Research Funds	Operating Funds	Private Funds	ds Project Status
Academic and Research Facilities	\$72,502,429	\$67,407,429				\$5,095,000		Planning/Design/ Construction
Arjona & Monteith (new classroom buildings)	\$128,518,947	\$128,518,947						Complete
Avery Point Campus Undergraduate & Library Building	\$10,461,246	\$10,461,246						Complete
Avery Point Renovation	\$9,706,738	\$8,429,577			\$317,584	\$440,867	\$518,710	Complete
Beach Hall Renovations	\$5,150,972	\$5,150,972						Complete
Benton State Art Museum Addition	\$2,903,509	\$2,903,509						Complete
Biobehavioral Complex Replacement	\$3,589,141	\$3,589,141						Maintenance Lindenway
Bishop Renovation	\$2,530,141	\$2,480,141				\$50,000		Complete
CLAC Renovation Biosafety Level 3 Lab - UConn Health	\$17,026,466	\$15,901,466			\$1,125,000			Complete
Deferred Maintenance/Code Compliance/ADA Compliance/Infrastructure Improvements & Renovation Lump Sum and Utility, Administrative and Support Facilities - Storrs & Regionals ^A	\$397,060,244	\$397,060,244						Underway
Deferred Maintenance/Code Compliance/ADA Compliance/Infrastructure Improvements & Renovation Lump Sum and Utility, Administrative and Support Facilities - UConn Health ^A	\$48,623,523	\$48,623,523						Underway
Dental School Renovation-UConn Health	\$3,525,000	\$3,525,000						Complete
Engineering Building	\$93,475,822	\$93,412,822			\$63,000			Construction
Equipment, Library Collections & Telecommunications - Storrs & Regionals ^A	\$145,591,656	\$145,591,656						Underway
Equipment, Library Collections & Telecommunications-UConn Health ^A	\$103,429,390	\$103,429,390						Underway
Family Studies (DRM) Renovation	\$2,868,306	\$2,868,306						Complete
Farm Building Repairs/Replacement	\$7,208,304	\$6,408,304				\$800,000		Phase I Complete; Phase II Construction
Fine Arts Phase II	\$11,128,424	\$11,128,424						Design
Floriculture Greenhouse	\$6,763,950	\$6,691,799				\$72,151		Complete
Gant Building Renovations	\$13,184,018	\$13,184,018						Complete
Gentry Completion	\$9,628,209	\$9,628,209						Complete
Hartford Relocation Acquisition/Renovation	\$140,000,000	\$140,000,000						Complete
Heating Plant Upgrade (aka Cogeneration Chiller Facility) ^B	\$97,183,897	\$15,283,897	\$81,900,000					Construction
Intramural, Recreational & Intercollegiate Facilities	\$92,121,958	\$31,009,921				\$47,771,806	\$13,340,231	Construction
Jorgensen Renovation	\$3,934,475	\$3,934,475						Complete
Koons Hall Renovation/Addition	\$1,530,057	\$1,530,057						Complete
Lakeside Renovation	\$5,235,200	\$3,800,000				\$1,435,200		Complete
Law School Renovations/Improvements	\$24,834,357	\$16,691,343		\$7,980,240		\$162,774		Complete
Library/Student Computer Center Renovation- UConn Health	\$1,416,911	\$1,266,460					\$150,451	Complete
Main Building Renovation-UConn Health	\$120.223.178	\$118.905.675				\$1 102 000	\$215 503	Complete

Ш
ш
S
PHASE
٩
0
õ
5
UCONN 2000
Z
ŭ
Š
ö
Õ
A
Ĕ
& STATU:
6
ш
S S
Б
Soul
0
Б
ш
5
Щ
ROJ
Ř
α.

							(Nov	(November 30, 2017)
Project Description	Total Project Funding*	UCONN 2000 DSC Bonds	University Revenue Bonds	Other State Bonds	Federal/Research Funds	Operating Funds	Private Funds	Project Status
Manchester Hall Renovation	\$772,577	\$772,577						Complete
Mansfield Training School Improvements	\$3,014,780	\$3,014,780						Maintenance Underwav
Medical School Academic Building Renovation- Health Center	\$40,492,488	\$39,792,488				\$700,000		Construction
Natural History Museum Completion	\$939,669	\$500,000					\$499,669	Complete
North Hillside Road Completion	\$20,365,000	\$8,200,000		\$6,339,287	\$5,825,713			Construction
Old Central Warehouse	\$126,000	\$126,000						Withdrawn
Parking Garage #3	\$75,214	\$75,214						Complete
Planning & Design Costs (UCH)	\$25,000,000	\$25,000,000						Complete
Psychology Building Renovation/Addition	\$24,337,399	\$24,337,399						Complete
Research Tower-UConn Health	\$68,648,997	\$68,098,997				\$550,000		Complete
Residential Life Facilities	\$160,892,518	\$137,772,476				\$23,120,042		Design/Constructio
School of Pharmacy/Biology Completion	\$6,000,000	\$6,000,000						Complete
Stamford Campus Improvements	\$1,660,381	\$1,533,703				\$126,678		Complete
Storrs Hall Addition	\$14,839,362	\$14,664,091				\$175,271		Complete
Student Union Addition	\$13,000,000	\$13,000,000						Complete
Support Duriarrig Addition/Renovation-UCOIn	\$100,000	\$100,000						Withdrawn
Support Facilities (Architectural & Engineering Services)	\$16,583	\$16,583						Complete
Technology Quadrant: Phase III	\$163,160,713			\$163,160,713				Construction
топеу келочацол соприецол а втогоду Ехизисión	\$1,530,373	\$1,530,373						Complete
Torrington Campus Improvements	\$369,156	\$369,156						Complete
Waterbury Downtown Campus	\$3,508,022	\$1,858,022				\$1,150,000	\$500,000	Phase I Complete; Phase II Underway
west nationa campus renovations/ Improvemente	\$7,124,305	\$6,774,305				\$350,000		Complete
Young Building Renovation/Addition	\$24,310,827	\$23,790,884				\$350,000	\$169,943	Complete
UCH New Construction and Renovation	\$402,796,626	\$388,257,001				\$12,248,000	\$2,291,625	Construction
Totals	\$2,564,497,459	\$2,184,400,000	\$81,900,000	\$177,480,240	\$7,331,297	\$95,699,789	\$17,686,132	

* Reflects project funding received as of November 30, 2017.

 $^{\rm A}$ In some cases, certain projects have been supplemented with other fund sources. $^{\rm B}$ Funded through a Tax Exempt Lease.

PREVAILING WAGE COMPLIANCE REPORT

The attachments referred to below cover the reporting period from July 1, 2017 thru December 31, 2017 and are issued pursuant to the requirements of subsection (f) of section (7) of Public Act 02-3, an Act Concerning 21st Century UCONN, by providing the following information:

(1) The names and addresses of contractors and subcontractors performing repair, addition, alteration and new construction on the university's campuses in the previous six months.

Attachment A provides the listing in alphabetical order. This is being filed in conjunction with the January 1, 2018 Report Number Forty-five to provide a consolidated report for UCONN 2000 activities. There is no sub-grouping of contractors or subcontractors as the nature of their business makes each interchangeable with the other as business opportunities become available.

Attachment B is based on information from the State of Connecticut Department of Labor, Wage and Workplace Standards Division, Contract Compliance Unit and represents a combined sharing of information by the University of Connecticut and the Department of Labor. No report is made from the Department of Labor, for this reporting period.

Attachment C is the Debarment list issued by the Department of Labor.

COMPANY NAME	ADDRESS 1	ADDRESS 2	CITY	STATE	ZIP CODE
AAIS Corporation		PO Box 26066	West Haven	СТ	06516
Adams Ahern Sign Solutions Inc	30 Arbor Street #3		Hartford	СТ	06106
Advanced Scaffold Services of New England LLC	620 Oakwood Avenue		West Hartford	СТ	06110
Advanced Sheetmetal Associates LLC	52 Industrial Park Access Road		Middlefield	СТ	06455
Advantage Equipment and Construction Services	736 Boston Post Road		Madison	СТ	06443
Air Balancing Service Company	7 Corporate Drive U-109-110		North Haven	СТ	06473
Air Temp Mechanical Services Inc	360 Captain Lewis Drive		Southington	СТ	06489
Alarm Applications Inc	18 Meadow Ridge Drive		Lebanon	СТ	06249
Alberca Construction Company LLC	1281 Forbes Street		East Hartford	СТ	06118
Alert Scientific Inc	469 School Street		East Hartford	СТ	06108
All-Phase Enterprises Inc	72 West Stafford Road, Unit C-3		Stafford Springs	СТ	06076
Alpha Aero Draperies Inc	170 Flanders Road		Niantic	СТ	06357
American Vets Abatement Experts LLC	965 Hartford Turnpike		Vernon	СТ	06066
Anderson Electrical Contractors Ltd	55 Airport Road, Suite 101		Hartford	СТ	06114
Architectural Products Inc	55 Whiting Street, Suite 2B		Plainville	СТ	06062
Armani Restoration Inc	95 Bysiewicz Drive		Middletown	СТ	06457
Array Systems LLC	205 Research Drive, Unit 4		Milford	СТ	06460
ATM Restoration Systems Inc	150 Granville Road		North Granby	СТ	06060
Barall & Konover Floors Inc	714 Blue Hills Avenue		Hartford	СТ	06112
Barber Firestop Systems LLC	175 Englewood Drive		Orange	СТ	06477
Bartholomew Company Inc	3324 Main Street		Hartford	СТ	06120
Beacon Light & Supply Company	180 Walnut Street		Hartford	СТ	06120
Bear Steel Erectors Inc	315 Butlertown Road		Oakdale	СТ	06370
Berkshire Concrete Cutting LLC	3595 Winsted Road		Torrington	СТ	06790
Berlin Steel	76 Depot Road		Kensington	СТ	06037
Bestech Inc of Connecticut	25 Pinney Street		Ellington	СТ	06029
Birthmark Fire Protection LLC	399 Ledyard Street, Unit 6		Hartford	СТ	06114
Builders Hardware	91 Shield Street	PO Box 330345	West Hartford	СТ	06133-0345
Buzz Electric LLC	One Hartford Square	PO Box 23	New Britain	СТ	06052
C & C Janitorial Supplies Inc	665 New Britain Avenue		Newington	СТ	06111
CA Howard Associates LLC	3 Barnard Lane, Suite 204		Bloomfield	СТ	06002
Capasso Restoration Inc	39 Sugar Hill Road		North Haven	СТ	06473
Carlin Construction Company LLC	5 Shaw's Cove, Suite 103		New London	СТ	06320
Caruso Electric Company	815 Farmington Avenue		New Britain	СТ	06053
CDM Smith Inc	75 State Street, Suite 701	PO Box 4021	Boston	MA	02109
Cherry Hill Glass Company Inc	20 Elm Street		Branford	СТ	06405
Columbia Sheet Metal Company	4 Commerce Drive		North Windham	СТ	06256

COMPANY NAME	ADDRESS 1	ADDRESS 2	CITY	STATE	ZIP CODE
Commercial Flooring Concepts Inc	350 Addison Road		Windsor	СТ	06095-0628
Connecticut Boiler Repair & Manufacturing Company Inc	694 Oakwod Avenue		West Hartford	СТ	06110
Connecticut Carpentry Corporation	1850 Silas Deane Highway 2nd floor		Rocky Hill	СТ	06067
Connecticut Drywall and Finishing Inc	400 Chapel Road, Unit 1-G		South Windsor	СТ	06074
Consolidated Edison Solutions Inc	100 Summit Lake Drive, #410		Valhalla	NY	10595
Constitution Cable Products Inc	2 Craftsman Road		East Windsor	СТ	06088
Construction Specialties of New England	636 Nutmeg Road North		South Windsor	СТ	06074
Costa & Son LLC	75 Commerce Way		South Windsor	СТ	06074
Country Disposal Services LLC	30 Leonardo Drive, Unit 1		North Haven	СТ	06473
Custom Electric Inc	52 Main Street		Manchester	СТ	06042-3138
Cutting Edge Installations Inc	4 Anngina Drive		Enfield	СТ	06082
CWC Architectural Woodworking Inc	Race Street		Bristol	СТ	06011-1519
D Rose Mechanical LLC	121 Railtree Hill Road		Woodbury	СТ	06798
Desco Professional Builders Inc	290 Somers Road		Ellington	СТ	06029
DeSiato Sand & Gravel Corporation	999 Stafford Road		Storrs	СТ	06268
Dicin Electric Company Inc	156 Cross Road		Waterford	СТ	06385
Division 5 LLC	1257 John Fitch Boulevard		South Windsor	СТ	06074
Downes Construction Company LLC	470 Maple Avenue		Hartford	СТ	06114
Ducci Electric Contractors	74 Scott Swamp Road		Farmington	СТ	06032
Dunning Stone & Supply	163 BrickyaRoad Road		Farmington	СТ	06032
Dyco Industries Inc	229 South Satellite Road		South Windsor	СТ	06074
EA Quinn Landscape Contracting Inc	240 Commerce Street		Glastonbury	СТ	06033
Eastern Energy Services LLC	21 Stott Avenue, Suite 1		Norwich	СТ	06360
EF & G Construction Inc (DBA Eagle Fence & Guardrail Inc)	56 South Canal Street		Plainville	СТ	06062
Electrical Energy Systems Corporation	215 Captain Lewis Drive		Southington	СТ	06489
Electrical Power Solutions LLC	2 Wethersfield Avenue		Hartford	СТ	06114
Electrical Services Group LLC	37 Townsend Avenue		New Haven	СТ	06512
Electronic Security & Control Systems Inc	108 Evergreen Street		Bridgeport	СТ	06606
Erection & Welding Contractors LLC	190 New Park Drive		Berlin	СТ	06037
Ernest Peterson Inc	1830 Broad Street		Hartford	СТ	06114
E-Skylight Inc	33 Flax Mill Road		Branford	СТ	06405
Evergreen Environments LLC	10 Turnberry Lane, Suite 1		Sandy Hook	СТ	06482
F W Webb Company	200 Locust Street		Hartford	СТ	06114
Fairfield Electric Supply Inc	711 Post Road		Fairfield	СТ	06824
FBMW Inc	457 Windsor Avenue		Windsor	СТ	06095
Fibre Optics Plus Inc	585 Nutmeg Road North		South Windsor	СТ	06074
Fire Rated LLC	33 River Street, Suite B4		Thomaston	СТ	06787

COMPANY NAME	ADDRESS 1	ADDRESS 2	CITY	STATE	ZIP CODE
Flow Tech Inc	10 Bidwell Road		South Windsor	СТ	06074
Fortaleza Concrete LLC	504 Forest Road		Northford	CT	06472
Fusco Corporation	555 Long Wharf Drive, #14		New Haven	СТ	06511
G & F Equipment Co Inc	266 East Street		Wolcott	CT	06716
Gerard E LePine (DBA LePine Electric)	436 Lisbon Road		Canterbury	CT	06331
Gerber Construction Inc	1 Nutmeg Drive		Ellington	СТ	06029
Gilbane Building Company	208 New London Turnpike		Glastonbury	CT	06033
GKN Inc (DBA B-T Tile & Carpet Company)	905 Norwich-New London Turnpike		Uncasville	CT	06382-1371
GL Capasso Inc	34 Lloyd Street		New Haven	CT	06513
Goodco Painting Inc	2 Alcap Ridge, Unit B		Cromwell	CT	06416
Greenmaker Industries of Connecticut LLC	697 Oakwood Avenue		West Hartford	CT	06110
Greenwood Industries Inc	88 Leonardo Drive		North Haven	CT	06473
Harry Grodsky & Company Inc	4 Fort Hill Road #2		Groton	CT	06340
Herb Holden Trucking Inc	59 Broad Brook Road		Broad Brook	CT	06016
HHS Mechanical Contractors Inc	80 Colonial Road		Manchester	CT	06042
Ho Penn Machinery Company	225 Richard Street		Newington	CT	06111
Holly J Digertt LLC	264 Main Street		Rockfall	CT	06481
Horizon Services Corporation (DBA Horizon Services Company)	250 Governor Street		East Hartford	CT	06108
Industrial Electric & Construction LLC	50 Robert Jackson Way		Plainville	CT	06062
Industrial Engineers Inc	267 Raymond Hill Road		Uncasville	CT	06382
Interior Construction Supplies	12-D Cedar Street		East Hartford	CT	06108
J & P Construction Corporation	224 Krug Road		Preston	CT	06365
Jacob Erecting & Construction LLC	42 Ozick Drive, Suite 6		Durham	CT	06422
Jacobs Project Management Company	1100 North Glebe Road, Suite 500		Arlington	VA	22201
James E Brennan Co Inc	187 North Main Street		wallingford	CT	06492
James S Sullivan Cable Company Inc	123 East Aurora Street		Waterbury	CT	06708
JFC Construction LLC	544 Bloomfield Avemue		Bloomfield	CT	06002
JMK Building Supply Inc	13 Fedeshen Lane		Colchester	СТ	06415
Jocal Group LLC	15 Lewis Street, Suite 302		Hartford	CT	06103
John C Digertt Inc	264 Main Street		Rockfall	CT	06481
Joseph Campbell (Eastern Mechanical)		PO Box 57	Lebanon	CT	06249
Joseph Cohn & Son Tile & Terrazzo LLC	50 Devine Street		North Haven	CT	06473
JR Russo LLC	107 Oakwood Drive		Glastonbury	CT	06033
JTF Holdings LLC	378 North Cherry Street Extension		Wallingford	СТ	06492
K & L Welding LLC	87 Campfield Avenue		Hartford	СТ	06114
KBE Building Corporation Inc	742 Upper Maple Street		Danielson	СТ	06239
KBE Building Corporation Inc	30 Batterson Park Road		Farmington	CT	06032

COMPANY NAME	ADDRESS 1	ADDRESS 2	CITY	STATE	ZIP CODE
Kilcourse Specialty Products, LLC	46 Old State Road		New Milford	СТ	06776
Kim Industries Inc	34 Mill Plain Road, #2D		Danbury	СТ	06811
Kohler Ronan LLC	93 Lake Avenue Suite 301		Danbury	СТ	06810
Kronenberger & Sons Restoration Inc	175 Industrial Park Road		Middletown	СТ	06457
L&D Mechanical Insulation	32 Taugwonk Spur Road, Units 12A & 12B		Stonington	СТ	06378
Langan Insulation LLC	420 Sackett Point Road, Units 4-5		North Haven	СТ	06473
LaRosa Building Group Inc	163 Research Parkway		Meriden	СТ	06450
Lauretano Sign Group Inc	1 Tremco Drive		Terryville	СТ	06786
Leo Constructing LLC	430 Brinsmayd Avenue		Stratford	СТ	06614
Liberty Landscapes LLC	498 Main Street	PO Box 7	South Windsor	СТ	06074
LP Electric LLC	12 Lawrence Street, 1st Floor		Vernon	СТ	06066
M Frank Higgins & Company Inc	780 North Mountain Road		Newington	СТ	06111
MacKenzie Painting Company	60 Mead Street		Stratford	СТ	06615
MacKenzie Service Corporation	55 Moffitt Street		Stratford	СТ	06615
Martin Laviero Contractors Inc	611 North Main Street	PO Box 1659	Bristol	СТ	06011-1659
Massey Architectural Systems LLC	750 East Main Street		Branford	СТ	06405
Mather Corporation	21 West Dudley Town Road		Bloomfield	СТ	06002
Mattern Construction Inc	26 Bushnell Hollow Road, Suite M		Baltic	СТ	06330
McCarthy Concrete Inc	59 McGuire Road		South Windsor	СТ	06074
MCM Acoustics LLC	151 New Park Avenue		Hartford	СТ	06106
Millennium Electric LLC	999 Ekonk Hill Road		Voluntown	СТ	06384
Milton C Beebe & Sons Inc	12 Beebe Lane		Storrs	СТ	06268
MJ Daly LLC	110 Mattatuck Heights Road		Waterbury	СТ	06705
Modern Concrete Pumping Inc	22 Willard Avenue		Newington	СТ	06111
Ms Pipe LLC	49 Oakland Road		South Windsor	СТ	06074
MT Ford Industries Inc	645 Main Street		Somers	СТ	06071
Native Sons Ltd	12 Northwest Drive, Unit B		Plainville	СТ	06062
NBI New England Inc	960 Main Street		Hartford	СТ	06103
Network Installation Services Inc	192 North Plains Industrial Road		Wallingford	СТ	06492
New Haven Firestop Systems LLC	192 Dixwell Avenue, #1		New Haven	СТ	06511
Newman Architects PC	300 York Street		New Haven	СТ	06511
Northeast Contractors Supply LLC	141A Elliott Street East		Hartford	СТ	06114
Northeast Flooring & Kitchens LLC	233 B Kennedy Drive		Putnam	СТ	06260
Northeast Lightning Protection LLC	10 Peters Road		Bloomfield	СТ	06002
Northeast Printing Network LLC	135 Sebethe Drive, Suite 8		Cromwell	СТ	06416
Northeastern Communications Inc	7 Great Hill Road		Naugatuck	СТ	06770
Northeastern Engineering and Contracting Company	115 Daleville School Road		Willington	СТ	06279

COMPANY NAME	ADDRESS 1	ADDRESS 2	CITY	STATE	ZIP CODE
Norwalk Marine Contractors Inc	245 Access Road		Stratford	СТ	06615
NT Oliva Inc	89 Church Street		East Hartford	СТ	06108
O & G Industries Inc	260 Murphy Road		Hartford	СТ	06114
O&A Insulation LLC	161 Woodford Avenue, Unit 64		Plainville	СТ	06062
Offshore Construction Inc	280 Hartford Road		Manchester	СТ	06040
OFI	28 Garfield Street		Newington	СТ	06111
One Mechanical Group LLC (DBA OMG Distribution)	445 Park Avenue		East Hartford	СТ	06108
OnSite Services Inc	23 Meadow Road		Clinton	СТ	06413
Opticom Inc	217 Pickering Street		Portland	СТ	06480
Otis Elevator Company	212 West Newberry Road		Bloomfield	СТ	06002
Palmer Sheet Metal Company Inc	85 Pierson Lane		windsor	СТ	06095
Park Hardware Company Inc	415 Park Street		Hartford	СТ	06106
Pride Construction LLC	320 Munson Street		New Haven	СТ	06511
PSI-New England Storage Products	464 Wolcott Road #17		Wolcott	СТ	06716
Quinn Painting LLC	19 Ashley Lane		Colchester	СТ	06415
Red Thread	300 East River Drive		East Hartford	СТ	06108
Richard's Corporation Inc	72 North Harwinton Avenue		Terryville	СТ	06786
Roadstone Construction LLC	2 Eastview Terrace		Rocky Hill	СТ	06067
Roberge Painting Company Inc	29 Church Avenue		Bristol	СТ	06010
Roman Electric LLC	23 Kozley Road		Tolland	СТ	06084
Sarazin General Contracting Inc	6 Commerce Drive	PO Box 170	North Windham	СТ	06256
Schindler Elevator Corporation	850 Brook Street		Rocky Hill	СТ	06067-3406
Schneider Electric Buildings Americas Inc	1650 West Crosby Road		Carrollton	TX	75006
Scholar Painting LLC (DBA Scholar Painting & Restoration)	2 Klarides Village Drive, #145		Seymour	СТ	06483
Scope Construction Company Inc	416 Slater Road		New Britain	СТ	06053
Security Technologies Inc		PO Box 5357	Bolton	СТ	06043
Selective Service LLC	555 Main Street		Manchester	СТ	06040
Siemens	104 Sebethe Drive		Cromwell	СТ	06416
Sil/Carr Corporation	34 Newberry Road		East Windsor	СТ	06088
Silktown Roofing Inc	13 Pleasant Street		Manchester	СТ	06040
Simplex Grinnell	80 Clark Drive, Unit 5-D		East Berlin	СТ	06023
SimplexGrinnell LP	666 Lincoln Street		Worcester	MA	01605
Simpson Gumpertz And Heger Inc	41 Seyon Street, Building 1, Suite 50		Waltham	MA	02453
Siracusa Moving & Storage	250 Commerce Circle		New Britain	СТ	06051
Skanska USA Building Inc	545 Long Wharf Drive, 6th Floor		New Haven	СТ	06511
Sonifi Healthcare Inc		PO Box 505225	Saint Louis	MO	63150-5225
Sonifi Healthcare Inc	3900 West Innovation Street		Sioux Falls	SD	57107-7002

COMPANY NAME	ADDRESS 1	ADDRESS 2	CITY	STATE	ZIP CODE
Sound Mechanical Contractors LLC	82 Colonial Road		Manchester	СТ	06042
Southern New England Electrical Testing LLC	3 Buel Street, Unit 4		Wallingford	СТ	06492
Spectrum Floors Inc	299 Blacks Road		Cheshire	СТ	06410
Stamford Wrecking Company	30 Nutmeg Drive		Trumbull	СТ	06611
Standard Builders Inc	52 Holmes Road		Newington	СТ	06111
Standard Demolition Services	555 Bostwick Avenue		Bridgeport	СТ	06605
Strategic Building Solutions	135 New Road, #2		Madison	СТ	06443
Superior Service Group LLC	126 South Turnpike Road, Unit 3		Wallingford	СТ	06492
Swan Associates Inc	49 Holly Drive		Newington	СТ	06111
Synergy Electrical Systems LLC	362 Farmington Avenue		Plainville	СТ	06062
System Specialties Inc	452 Smith Street		Middletown	СТ	06457
SystemOne LLC	215 Captain Lewis Drive		Southington	СТ	06489
TC Lawncare LLC	101 Crouch Road		Amston	СТ	06231
Test-Con Incorporated	16 East Franklin Street		Danbury	СТ	06810
The Associated Construction Company	1010 Wethersfield Avenue, #304		Hartford	СТ	06114
The Bill Fisher Enterprise Inc	7 Blueberry Lane		Burlington	СТ	06013
The Jack Farrelly Company	97 Old Poquonock Road		Bloomfield	СТ	06002
The JL Group LLC	37 Richmond Crescent		windsor	СТ	06095
The John Boyle Company Inc	152 South Main Street		New Britain	СТ	06051
The Nutmeg Companies Inc	1 Ohio Avenue		Norwich	СТ	06360
The NY-CONN Corporation	5 Shelter Rock Road, Suite 8		Danbury	СТ	06810-7169
Thermal Fireproofing & Acoustics Company	83 Farwell Street		West Haven	СТ	06516
Thomas W Raftery Inc	1055 Broad Street		Hartford	СТ	06106
Thomaston Site Works LLC	17 Seymour Road		Terryville	СТ	06786
Total Fence LLC	525 Ella T Grasso Boulevard		New Haven	СТ	06519
Total Wall Systems Inc	6 Britton Drive		Bloomfield	СТ	06002
Tradesmen of New England LLC	21 East Dudley Town Road		Bloomfield	СТ	06002
Tradesource Inc	205 Hallene Road, Units 211-212		Warwick	RI	02886
TRC Environmental Corporation	21 Griffin Road North		Windsor	СТ	06095
Tri State Materials Testing Lab LLC	160 S Turnpike Road, Suite 3		Wallingford	СТ	06492
Triad Construction Services LLC	285 State Street, Suite 12		North Haven	СТ	06473
Tristar Construction	41 Breezy Corners Road		Portland	СТ	06480
Turner Construction Company	50 Waterview Drive, Suite 220		Shelton	СТ	06484
Upbeat Inc	211 North Lindbergh Boulevard, Suite 200	PO Box 790379	St. Louis	MO	63141
VanDzant LLC	1069 Voluntown Road		Griswold	СТ	06351
Walch & Company Inc	35 North River Road		Tolland	СТ	06084
Whitehawk Construction Services	23 Marne Street, Rear		Hamden	СТ	06514

COMPANY NAME	ADDRESS 1	ADDRESS 2	CITY	STATE	ZIP CODE
Whiting-Turner Contracting Company	395 West Street		Rocky Hill	СТ	06067
Winding Brook Turf Farm Inc	240 Griswold Road		Wethersfield	СТ	06109
Wings Testing and Balancing	94 North Branford Road, Suite 1		Branford	СТ	06405
Xenelis Construction Company Inc	30 Old Indian Trail		Middlefield	СТ	06455
Zavarella Woodworking Inc	48 Commerce Court		Newington	СТ	06111

June 8, 2017

Partner of the American Job Center Network

DE

CONNECTICUT

State of Connecticut Debarment List Pursuant to Section 31-53a(a)

No contract shall be awarded to any person or firms appearing on this list or to any firm, corporation, partnership, or association in which such persons or firms have an interest until the expiration date listed has elapsed.

Please be informed that the following persons or firms have been debarred in accordance with Section 31-53a of the Connecticut General Statutes, as amended:

DEBARMENT LIST

Name of Person or Firm	Expiration Date
-Canterbury Communications, Canterbury	Indefinite
Marion T. Mershon, an individual	Indefinite
-City Electrical Enterprises LLC, Hartford	Indefinite
Lloyd Thompson, an individual	Indefinite
-Elite Roofing, Cheshire	Indefinite
Sam Stevens, an individual	Indefinite
-Gatollari Enterprises Inc., Rochelle Park, NJ	Indefinite
Robert Gatollari, an individual	Indefinite
-Greenland Enterprises Inc., Wayne, NJ	Indefinite
Oneil Mendez, an individual	Indefinite
Raymond Blum-Romero, an individual	Indefinite
-Jarosz Welding Company Inc., Hartford	Indefinite
Andrew W. Jarosz, an individual	Indefinite
-SCD Services, LLC, Somers	Indefinite
Philip Snow, an individual	Indefinite
-Seakco Construction, Stamford	Indefinite
Robert Evans, an individual	Indefinite
-Sun Ray Electric, Prospect	Indefinite
Reinaldo DeSousa, an individual	Indefinite
Any inquiries regarding this list should be directed to the Wag at (860)263-6790.	e and Workplace Standards Division

Scott D. Jackson Labor Commissioner

Connecticut Department of Labor • www.ct.gov/dol An Equal Opportunity/Affirm@ve Action Employer

Board of Trustees University of Connecticut

The Honorable Dannel P. Malloy

(Governor of the State of Connecticut) (President, ex officio)

Thomas E. Kruger, Esq., Chairman

(Chairman of the Board)

Dianna Wentzell

(Commissioner of Education) (Member ex officio)

Steven K. Reviczky

(Commissioner of Agriculture) (Member ex officio)

Catherine H. Smith

(Commissioner of Economic and Community Development) (Member ex officio)

Andy F. Bessette	Marilda L. Gandara
Mark L. Boxer	Jeanine Armstrong Gouin
Kevin Braghirol	Rebecca Lobo
Charles F. Bunnell	Denis J. Nayden
Shari G. Cantor	Thomas D. Ritter
Richard T. Carbray, Jr.	Philip Rubin
Sanford Cloud, Jr.	Christine C. Savino
Andrea Dennis-LaVigne	

